

Petronet LNG Limited

GIDC Industrial Estate, Plot No. 7/A, Dahej, Taluka : Vagra, Dist. Bharuch (Gujarat) - 392130 (India)

> Tel.: 02641 - 670200 / 257 www.petroneting.com CIN: L74899DL 1998PLCO93073 GST No.: 24AAACP8148D1ZM

REF: PLL/DHJ/HSE/MoEF/2023/09

Date: 27th December 2023

To.

Director. Ministry of Env., Forest and Climate Change Indira Paryavaran Bhawan, Jorbagh Road, New Delhi - 110 003

Subject: : Six Monthly Compliance Report for the period April 2023 to September 2023 with

respect to conditions stipulated by Ministry of Environment & Forests, Govt. of India and Department of Forests, Govt. of Gujarat for Installation of Terminal facilities to handle additional 10 MMTPA of LNG (Phase IIIA & Phase IIIB) at PLL Dahej, Gujarat

by Petronet LNG Limited, Gujarat.

: (a) F. No. 11-63/2011-IA-III Dated 26th February, 2014 Ref

(b) ENV-10-2013-71-E Dated 13th January, 2014

(c) F. No. 11-63/2011-IA-III Dated 04th Dec, 2020

Dear Sir.

The six-monthly compliance report for the period April 2023 to Sept 2023 with respect to conditions stipulated by Ministry of Environment & Forests, Govt. of India and Department of Forests, Govt. of Gujarat for Installation of Terminal facilities to handle additional 10 MMTPA of LNG (Phase IIIA & Phase IIIB) at Petronet LNG Limited, Gujarat is uploaded in "PARIVESH 2 portal.

This is for your information and reference.

Thanking you, Yours faithfully, For Petronet LNG Limited

GGM & President (Plant Head)

Copy to:-

1) Director (Environment) Forests & Environment Department, Government of Gujarat, Block No. 14, 8th Floor, Sachivalaya, Gandhinagar – 382 010

3) Unit Head - Bharuch Division Gujarat Pollution Control Board Paryavaran Bhavan, Sector-10 A GANDHINAGAR - 382 010 (Gujarat) 2) MoEF & CC Integrated Regional Office Room No 407 & 409 Sector 10A A Wing Aranya Bhawan Gandhinagar-382010 4) Regional Officer Gujarat Pollution Control Board C-1\119\3, GIDC, Phase - 2, Narmadanagar Bharuch – 392015 (Gujarat)

12/28/23, 3:53 PM Home Page

Your application has been Submitted with following details			
Proposal No	IA/GJ/MIS/572/2011		
Compliance ID	31754302		
Compliance Number(For Tracking)	EC/M/COMPLIANCE/31754302/2023		
Reporting Year	2023		
Reporting Period	01 Dec(01 Apr - 30 Sep)		
Submission Date	28-12-2023		
IRO Name	Shrawan Kumar Verma		
IRO Email	kr099.ifs@nic.in		
State	GUJARAT		
IRO Office Address	Budgam		

Note:- SMS and E-Mail has been sent to Shrawan Kumar Verma, GUJARAT with Notification to Project Proponent.

12/28/23, 4:00 PM View Compliance



पर्यावरण, वन और जलवायु परिवर्तन मंत्रालय Ministry of Environment, Forest and Climate Change









View Compliance Report at Project Proponent

Proposal Details

Proposal No

IA/GJ/MIS/572/2011

Category

INFRA-1

Proposal Name

Installation of terminal facilities to handle 10 MMTPA of additional LNG at M/s Petronet LNG Ltd, Dahej (Phase III Expansion)

Plot / Survey/ Khasra No.

Village(s)

Sub-District(s)

State

GUJARAT

District

BHARUCH

MoEF File No

11-63/2011-IA-III

Name of the Entity/

Corporate Office

Petronet LNG Limited, Dahej

Entity's PAN

NA

Entity Name as per PAN

ΝΔ

Entity details mentioned above is correct?

Agree

Covering Letter

Covering Letter

Click to View

Compliance Reporting Details

Reporting Year

2023

Reporting Period

01 Dec(01 Apr - 30 Sep)

Remark(if any)

SIX MONTHLY COMPLIANCE REPORT TO (FOR THE PERIOD APRIL 23 TO SEPTEMBER 23) THE CONDITION MENTIONED IN MOE&F LETTER NO. F.No.11-63/2011-IA-III, DATED: 26th February, 2014 & LETTER NO. F.No.11-63/2011-IA-III DATED 04TH December 2020 (For Phase III Expansion) AS ON 30.09.2023

Details of Production and Project Area

Date of Commencement of Project/Activity

12-03-2014

	Project Area as per EC Granted(ha.)	Actual Project Area in Possession(ha.)
Private	0	0
Revenue Land	0	0
Forest	0	0
Others	0	84.57
Total	0	84.57

	PRODUCTION CAPACITY						
Sr.No.	Name of the Product	Units	As per EC Granted	As per CTO Granted	CTO ID	Valid Up To	Production during last financial year
1	RLNG	Million Tons per Annum (MTPA)	20 MMTPA				12.9335 MMTPA

Conditions

Specific Conditions

Sr.No.	Condition Type	Condition Details	Status of Compliance, Remarks/Reason and
			Supporting Documents

1	Statutory compliance	"Consent for Establishment" shall be obtained from State Pollution Control Board under Air and Water Act and a copy shall be submitted to the Ministry before start of any construction work at the site.	PPs Submission	Complied. ?Consent for Establishment? was obtained from GPCB vide their letter no. GPCB/BRCH/B-CCA611(2)/ ID-15479/222771 Dated 21.08.2014 and EC to CTE -59863 dated 26/02/2022 are obtained Complied Attachment: NA
2	MISCELLANEOUS	All the recommendations and conditions stipulated by the Gujarat Coastal Zone Management Authority vide letter no. ENV-10-2013-71-E dated 13.01.2014, shall be strictly complied with.	PPs Submission	Detail of compliance attached as Annexure-I. Complied Attachment: Click to View
3	MISCELLANEOUS	The facility shall be constructed in accordance with the NFPA 59 A-Standard for the Production, storage and handling of liquefied Natural gas, OISD-194-Standard for Storage and handling of LNG, EN 1473 - Installation and equipment for LNG - Design of onshore installations and M.B.Lal Committee report.	PPs Submission	Complied. The facilities designed and constructed as per NFPA59A, OISD 194, EN1473 and M B lal committee recommendation are incorporated. Attached Annexure IV Engineering design basis document for your reference. The construction and commissioning of the Phase-IIIA facilities at Dahej completed and is operational since October, 2016 and Phase-IIIB1 Regasification facility at Dahej completed and is operational since June, 2019. Complied Attachment: NA

4	Risk Mitigation and Disaster Management	Precautionary measures shall be put in place to prevent leakage of LNG due to any disasters including tidal/ tsunami wave, seismic and other natural calamities. Disaster Management Plan shall put in place to manage emergencies	PPs Submission	The terminal is designed considering all the specified factors for safe operations. ERDMP plan is approved from M/s Bosai safety and valid up to 11/10/2025. Please Refer Annexure? V for valid ERDMP certificate. Complied Attachment: Click to View
5	Risk Mitigation and Disaster Management	Oil Spill Contingency Management Plan shall be put in place.	PPs Submission	Oil spill contingency plan, is available. Complied Attachment: NA
6	MISCELLANEOUS	Online sensor for load monitoring shall be provided, as committed	PPs Submission	Online stack monitoring instrument are installed for gas turbine stacks. Complied Attachment: NA
7	MISCELLANEOUS	Temperature sensors, gas detectors, spill detectors shall be installed to take care of any type of spillage or leakage of the gas from the plant and the trucks.	PPs Submission	These sensors are placed as per design and as per F & G Mapping study for instant detection of any leakage in Phase-IIIA & Phase-IIIB1 Regasification Project. Attached Annexure VI F&G Study report Index page for your reference Complied Attachment: Click to View
8	Corporate Environmental Responsibility	Project proponent shall explore training the local population with the help of training institutes like ITI etc, to make them	PPs Submission	Petronet is working continuously for skill development of local people. PLL has recruited fair number of local people. For ancillary and support

		suitable for employment in the facility.		functions as security services, fire fighting and green belt maintenance etc. PLL is giving preference to local people. Complied Attachment: NA
9	Risk Mitigation and Disaster Management	All the recommendations of the EMP, Risk Assessment and Disaster Management Plan shall be complied within letter and spirit. All the mitigation measures submitted in the EMP/DMP report shall be prepared in a matrix format and the compliance for each mitigation plan shall be submitted to MOEF along with half yearly compliance report to MoEF-RO	PPs Submission	ERDMP plan updated and recertify on 12/10/2022 by PNGRB approved agency M/s Bosai Safety and valid up to 11/10/2025. Attached Annexure V for ERDMP certificate for your reference. Complied Attachment: Click to View
10	MISCELLANEOUS	A separate Environment Monitoring Cell shall be set up especially for this plant and details shall be submitted to the Ministry prior to the commencement of operation.	PPs Submission	Environment Monitoring Cell is already set up in the existing plant and is being used for Environment Monitoring of expansion project and a brief report is being submitted to MoEF on half yearly basis. Detailed organogram of EMC is attached as Annexure-XII for your reference Complied Attachment: Click to View

11	Statutory compliance	Construction activity shall be carried out strictly as per the provisions of CRZ Notification, 2011. No construction work other than those permitted in Coastal Regulation Zone Notification shall be carried out in Coastal Regulation Zone area	PPs Submission	Complied. Construction activities was done as per CRZ Notification 2011. The construction and commissioning of the Phase-IIIA facilities at Dahej completed and is operational since October 2016 and Phase-IIIB1 Regasification facility at Dahej completed and is operational since June 2019. Complied Attachment: NA
12	MISCELLANEOUS	No construction work other than those permitted in Costal Regulation Zone Notification shall be carried out in Coastal Regulation Zone area.	PPs Submission	CRZ Notification followed during construction phase however the construction and commissioning of the Phase-IIIA facilities at Dahej completed and is operational since October 2016 and Phase-IIIB1 Regasification facility at Dahej completed and is operational since June 2019. Complied Attachment: NA
13	MISCELLANEOUS	The project proponent shall set up separate environmental management cell for effective implementation of the stipulated environmental safeguards under the supervision of a Senior Executive.	PPs Submission	EMC is already setup in the company, and it will be used for Environment Monitoring of expansion project. Detailed organogram of EMC is attached as Annexure-XII for your reference. Complied Attachment: Click to View
14	MISCELLANEOUS	The funds earmarked for environment	PPs Submission	Funds earmarked for environment

M			View Compliance	
		management plan shall be included in the budget and this shall not be diverted for any other purposes.		management plan is included in budget and being monitored regularly Complied Attachment: NA
15	Marine/Coastal	Condition Mention in LETTER NO. F.No.11- 63/2011-IA-III dated 04TH December 2020 Marine ecological monitoring and its mitigation measures for protection of phytoplankton, zooplanktons, macrobenthos, estuaries, sea grass, algae, sea, weeds, crustacean, fishes mangroves and migratory birds etc. shall be undertaken through a reputed university/institute with financial support as desired. Six monthly report of the studies to be provided to the regional office of MoEFCC.	PPs Submission	Marine ecological monitoring study conducted in June,2023 by GPCB authorized vendor M/s Unistar Environment and Research Labs Pvt. Ltd. Attached Annexure XI for Marine ecological monitoring report. Complied Attachment: Click to View
16	MISCELLANEOUS	The MoEFCC has considered the proposal based on the recommendation of the Expert Appraisal Committee and hereby decided to accord extension of validty of EC of aforementioned project issued by the Ministry vide letter No -11-63/2011-IA-III dated 26th	PPs Submission	All previous EC conditions are Complied. Half yearly compliance report submitted regularly. Complied Attachment: NA

February 2014 for period of thre years i.e up to 25th February 2024 under the **EIA Notification** 2006 as amended subject to strict compliance of all conditions specified in the EC letter and in addition to additional condition prescribed by the EAC.

General Conditions

Sr.No.	Condition Heading	Condition Details	Status of Compliance and Supporting Doc	
1	MISCELLANEOUS	Appropriate measures must be taken while undertaking digging activities to avoid any likely degradation of water quality.	PPs Submission	No digging activity effected the ground water quality during the construction. Ground water samples are taken and being monitors regularly. Ground water monitor data and report are attached in Annexure II Complied Attachment: Click to View
2	MISCELLANEOUS	Full support shall be extended to the officers of this Ministry/Regional Office at Bhopal by the project proponent during inspection of the project for monitoring purposes by furnishing full details and action plan including action taken reports in respect of mitigation measures	PPs Submission	Entry of GPCB and all government bodies are taken care for any inspection and all required information submitted as and when visited. Complied Attachment: NA

		and other environmental protection activities.		
3	MISCELLANEOUS	A Six-Monthly monitoring report shall need to be submitted by the project proponents to the Regional Office of this Ministry at Bhopal regarding the implementation of the stipulated conditions.	PPs Submission	MoEF & CRZ Half yearly compliance report submitted regularly. Last half yearly compliance report for period January 23 to June 2023 was submitted on 27.07.2023. Complied Attachment: NA
4	MISCELLANEOUS	Ministry of Environment & Forests or any other competent authority may stipulate any additional conditions or modify the existing ones, if necessary in the interest of environment and the same shall be complied with.	PPs Submission	Noted and Complied Complied Attachment: NA
5	MISCELLANEOUS	The Ministry reserves the right to revoke this clearance if any of the conditions stipulated are not complied with the satisfaction of the Ministry.	PPs Submission	Agree and No Such case till date. Complied Attachment: NA
6	MISCELLANEOUS	In the event of a change in project profile or change in the implementation agency, a fresh reference shall be made to the Ministry of Environment and Forests.	PPs Submission	Wherever there is change in project profile or change in implantation agency, we had taken new TOR and Environment clearance. i.e. Project wise Environment Clearance received as follows. ? MOEF&CC LETTER NO. J- 17011/11/2000- 1A-III DATED 27TH DECEMBER, 2000 fro Phase I proejct ?

MoEF&CC LETTER NO. J-17011/11/2000-IA-III DATED 23rd **NOVEMBER 2005** for Phase II project? MoEF&CC LETTER NO. J-17011/11/2000-IA-III, DATED: 14th NOVEMBER, 2008 for STAND BY JETTY project MoEF&CC LETTER NO. F.No.11-63/2011-IA-III, DATED: 26th February, 2014 and amended vide letter no LETTER NO. F.No.11-63/2011-IA-III DATED 04TH December 2020 for Phase III project Complied Attachment: NA

7 MISCELLANEOUS

The project proponents shall inform the Regional Office as well as the Ministry, the date of financial closure and final approval of the project by the concerned authorities and the date of start of land development work.

PPs Submission

Regional Office as well as the Ministry has been informed about the start of land development works vide our letter no.
PLL/DHJ/MoEF/010
Dtd.12th May 2014.
Complied
Attachment: NA

8 MISCELLANEOUS

A copy of the clearance letter shall be marked to concerned Panchayat/local NGO, if any, from whom any suggestion/ representation has been made received while processing the proposal.

PPs Submission

The environment clearance was forwarded to concerned offices. A copy of inwards from such offices was submitted vide our letter no. PLL/DHJ/MoEF/011 Dt.13th May 2014.

				Complied Attachment: NA
9	MISCELLANEOUS	State Pollution Control Board shall display a copy of the clearance letter at the Regional Office, District Industries Center and Collector's Office/Tehsildar's office for 30 days.	PPs Submission	Copy of environment clearance was already forwarded to concerned offices. Complied Attachment: NA
10	Statutory compliance	These stipulations would be enforced among others under the provisions of Water (Prevention and Control of Pollution) Act 1974, the Air (Prevention and Control of Pollution) Act 1981, the Environment (Protection) Act, 1986, the Public Liability (Insurance) Act, 1991 and EIA Notification 1994, including the amendments and rules made thereafter.	PPs Submission	Mention Environment act and Rules are followed. PLI Policy renewed for one year w.e.f 02.06.2023. Attached Annexure VIII for PLI policy Complied Attachment: Click to View
11	Statutory compliance	All other statutory clearances such as the approvals for storage of diesel from Chief Controller of Explosives, Fire Department, Civil Aviation Department, Forest Conservation Act, 1980 and Wildlife (Protection) Act, 1972 etc. shall be obtained, as applicable by project proponents from the respective competent authorities		Applicable clearances from following authorities obtained, a copy of same was submitted vide our etter no. PLL/DHJ/MoEF/011 Dt.13th May, 2014: 1. PESO in principle approval obtained vide letter dated 10/10/2012 PV(WC)S-784/GJ-II] and letter Dt 19/03/2014[PV(WC)S-784/GJ-II]. 2. Forest Dept. Approval obtained vide letter dated 30/10/2013, No.FCA-1013/10-I3/11/SF-31-F. Complied Attachment: NA

12	MISCELLANEOUS	The project proponent shall advertise in at least two local Newspapers widely circulated in the region, one of which shall be in the vernacular language informing that the project has been accorded Environmental and CRZ Clearance and copies of clearance letters are available with the State Pollution Control Board and may also be seen on the website of the Ministry of Environment and Forests at http://www.envfor.nic.in. The advertisement should be made within 10 days from the date of receipt of the Clearance letter and a copy of the same should be forwarded to the Regional office of this Ministry at Bhopal.	PPs Submission	A Public Notice was advertized in the local newspapers in English and Gujarati languages. A copy of same was submitted vide our letter no. PLL/DHJ/MoEF/011 Dtd.13th May 2014. Sandesh Gujarati newspaper dated 07.03.2014 and Times of India English Newspaper dated 07.03.2014. A copy of this notice is already forwarded to RO, Bhopal vide letter PLL/DHJ/MoEF/2014/007 dated 07.03.2014. Complied Attachment: NA				
13	MISCELLANEOUS	This Clearance is subject to final order of the Hon'ble Supreme Court of India in the matter of Goa Foundation Vs. Union of India in Writ Petition (Civil) No.460 of 2004 as may be applicable to this project.	PPs Submission	1	Noted and Agree Complied Attachment: NA			
14	MISCELLANEOUS	Any appeal against this clearance shall lie with the National Green Tribunal, if preferred, within a period of 30 days as prescribed under Section 16 of the National Green Tribunal Act, 2010.	PPs Submission	n	Agreed. No Such case till date Complied Attachment: NA			
15	MISCELLANEOUS	Status of compliance to the various stipulated environmental conditions and environmental safeguards will be	PPs Submission		Six monthly compliance are uploaded at company website www.petronetlng.in Attached Annexure			

M		V	iew Compliance	
		uploaded by the project proponent in its website.		IX for screen shot of website. Complied Attachment: Click to View
16	MISCELLANEOUS	A copy of the clearance letter shall be sent by the proponent to concerned Panchayat, Zilla Parisad/ Municipal Corporation, Urban Local Body and the Local NGO, if any, from whom suggestions/ representations, if any, were received while processing the proposal. The clearance letter shall also be put on the website of the company by the proponent.	PPs Submission	The environment clearance was forwarded to concerned offices. A copy of inwards from such offices was submitted vide our letter no. PLL/DHJ/MoEF/011 Dt.13th May 2014. The Environment and CRZ Clearance is already uploaded at company website www.petronetlng.in Complied Attachment: NA
17	MISCELLANEOUS	The proponent shall upload the status of compliance of the stipulated Clearance conditions, including results of monitored data on their website and shall update the same periodically. It shall simultaneously be sent to the Regional Office of MoEF, the respective Zonal Office of CPCB and the SPCB	Submission	The Environment and CRZ Clearance compliance status is already uploaded at company website www.petronetlng.com. The monitored reports are regularly sent to MoEF RO, Bhopal with copy to GPCB & CPCB. Complied Attachment: NA

18 MISCELLANEOUS

The environmental statement for each financial year ending 31st March in Form-V as is mandated to be submitted by the project proponent to the concerned State Pollution Control Board as prescribed under the Environment (Protection) Rules, 1986, as amended subsequently, shall also be put on the website of the company along with the status of compliance of Clearance conditions and shall also be sent to the respective Regional Offices of MoEF by e-

mail.

PPs Submission

The Form-V is being updated on company website and sent to MoEF Regional Office by e-mail. Attached Annexure VII for Environment statement. Complied Attachment: Click to View

Document Upload

Last Site Visit Report (if available)

NΑ

Last Site Visit Report Date (if available) Additional Attachment (if any)

NA

Additional Remarks (if any)

SIX MONTHLY COMPLIANCE REPORT TO THE CONDITION MENTIONED IN MOE&F LETTER NO. F.No.11-63/2011-IA-III, DATED: 26th February, 2014 & LETTER NO. F.No.11-63/2011-IA-III DATED 04TH December 2020 (For Phase III Expansion)

□ I 'Petronet LNG Limited, Dahej' hereby give undertaking that the data and information given in the filed compliance and enclosures are true to be best of my knowledge and belief and I am aware that if any part of the data and information found to be false or misleading at any stage, the clearance given to the project will be revoked at our risk and cost. In addition to above, I hereby give undertaking that no activity such as change in project layout, construction, expansion, etc. has been taken up without due approval.

Cover Letter From IRO

Cover Letter From IRO

NA

Back

ANNEXURE-I

Compliance to conditions as conveyed by Department of Forests & Environment, Govt. of Gujarat, Letter No. ENV-10-2013-71-E dated 13th January, 2014 as on 30.09.2023

Point-wise compliance statement for the subject environmental clearance is as below:

SR. NO.	CONDITIONS	<u>STATUS</u>
1	The provisions of the CRZ notification of 2011 shall be strictly adhered to by the PLL	Complied CRZ Notification 2011 followed strictly.
2	PLL shall have to comply with all the Standards/norms prescribed by the Central Pollution Control Board for this project	Noted for compliance. CPCB and GPCB norms are followed. Monthly Environment monitoring done through GPCB approved agency, and all measured parameters are under the limit. Attached Annexure II for Environment monitoring data.
3	PLL shall have to revise the Emergency Preparedness plan in close coordination with District Authority prior to Commissioning of expansion project.	ERDMP plan updated on 12/10/2022 and approved by PNGRB approved agency M/s Bosai Safety and valid up to 11/10/2025. Attached Annexure V for ERDMP certificate for your reference.
4	All the recommendations and suggestions given by the VIMTA LABS in their Comprehensive Environment Management Plan shall be implemented strictly by the PLL	Complied. Company has adopted and followed best Environment Management practices to minimizing the impact on environment. Company has ISO 14001/9001/45001 certificate.

5	The construction debris and sewage generated during the construction phase shall not be discharged into the creek, sea, estuary or into the CRZ area. The debris shall be removed from the construction site immediately after the construction is over and shall be disposed off as per the guidance of the GPCB.	Complied. No debris discharged into the creek, sea or into CRZ area during construction phase.
6	The construction camps shall be located outside the CRZ area and the construction labours shall be provided with the necessary amenities, including sanitation, water supply and fuel and it shall be ensured that the environmental conditions are not deteriorated by the construction labours	Complied. Construction camp set outside the CRZ area and all required welfare services are provided.
7	The groundwater shall not be tapped to meet with the water requirements during construction or operation phase in any case.	Complied. Ground water was not used during the construction phase as well as operation phase.
8	A Disaster Management Plan to meet with any eventualities that may arise during construction and/or operation phase shall be prepared implemented.	Complied. ERDMP plan updated and recertify on 12/10/2022 by PNGRB approved agency M/s Bosai Safety and valid up to 11/10/2025. Attached Annexure V for ERDMP certificate for your reference.
9	Necessary permissions/Clearances from different departments/ agencies under different laws/ acts shall be obtained before commencing any enabling activities.	

10	A separate Environmental Cell with qualified personnel shall be created to implement the Environmental Management Plan and a separate budget shall be provided for this purpose.	Complied. EMC is already setup in the company, and it will be used for Environment Monitoring of expansion project. Detailed organogram of EMC is attached as Annexure-XII for your reference.
11	The cost of the external agency that may be appointed by this department for supervision / monitoring of the project activities during construction/ operational phases shall be borne by the PLL.	Agreed. PLL agree to born cost of external agency appointed by this department
12	Massive greenbelt development program including the mangrove plantation in 100 ha. shall be carried out in consultation with the Gujarat Ecology Commission/ Forest Department by PLL.	Complied. PLL has completed 100 ha. Mangrove Plantation in consultation with Forest Department.
13	A large scale socio-economic upliftment program in consultation with the District Collector/ DDO shall be carried out. A separate budget shall be provided for this purpose and details be furnished to this Department from time to time.	Complied. Please Refer Attached Annexure III for detail.
14	Environmental Audit report shall be submitted every year. The report shall also cover the change in the coastal and marine environment enroute the proposed rerouted pipeline and due to commissioning of the proposed activities.	PLL is ISO 14001(Environment Management System) certified company. Procedure is adopted and followed strictly to protect the environment. Annual external environmental audit for ISO 14001 certification is carried out. Pls refer Annexure XIII for ISO14001 certificate.
		Also, Monthly Environmental monitoring done through GPCB approved agency, and all

		parameters are under prescribed limit.
		Pls refer Annexure II for Environment monitoring data.
		Six Monthly Marine ecological monitoring is also carried out for monitoring marine ecological condition. Last Marine ecological monitoring was conducted on 9th June ,2023 by authorized vendor M/s Unistar Environment and Research Labs Pvt. Ltd.
		Latest marine ecological monitoring report is attached as Annexure – XI.
15	A six monthly progress reports regarding the compliance of the conditions shall be submitted to this department.	Complied Half yearly compliance report submitted regularly
16	Any additional condition that may be imposed by the Ministry of Environment and Forests, Government of India/This department from time to time shall have to be complied with by the PLL.	Noted for compliance. No such case till date.

ANNEXURE - II - ENVIROMENT DATA

AMBIENT AIR QUALITY STATUS REPORT

All units are in µg/m³.

Sr.no.	Month	PM	PM10		2.5	S	Ох	N	Ох	HC as Methane CH ₄		
Sr.no.	MONTH	Min	Max	Min	Max	Min	Max	Min	Max	Min	Max	
	NAAQ norms	100 լ	ıg/m³	60 µ	g/m ³	80 μg/m ³		80 µ	g/m ³	Absent		
1	Jan-23	72.00	89.00	20.00	28.00	12.40	20.30	15.10	26.30	BDL	BDL	
2	Feb-23	71.00	88.00	20.00	33.00	12.10	20.30	15.20	24.60	BDL	BDL	
3	Mar-23	71.00	88.00	20.00	31.00	12.60	20.30	17.40	24.60	BDL	BDL	
4	Apr-23	74.00	88.00	18.00	32.00	12.30	19.60	17.10	22.80	BDL	BDL	
5	May-23	71.00	88.00	18.00	32.00	11.40	20.30	14.70	24.80	BDL	BDL	
6	Jun-23	71.00	88.00	20.00	32.00	12.10	18.60	15.20	26.80	BDL	BDL	
7	Jul-23	70.00	84.00	20.00	28.00	12.30	18.90	16.40	23.40	BDL	BDL	
8	Aug-23	64.00	84.00	16.00	28.00	11.60	19.20	14.20	22.30	BDL	BDL	
9	Sep-23	61.00	78.00	18.00	28.00	12.30	18.70	15.20	21.40	BDL	BDL	
10	Oct-23									BDL	BDL	
11	Nov-23									BDL	BDL	
12	Dec-23									BDL	BDL	
	Range (Jan-23 to Sept 23)	61	61-89		16-33		11.4-20.3		-26.8	BDL		

STACK EMISSION AIR QUALITY STATUS REPORT

0	Mandle		GTG					
Sr.no.	Month	SPM	SO _X	NO _X				
G	PCB norms	150 mg/NM ³	100 ppm	50 ppm				
1	Jan-23	17.10						
2	Feb-23	BDL	BDL	16.30				
3	Mar-23	BDL	BDL	17.20				
4	Apr-23	Not monitored due to non operational GTGs						
5	May-23	Not monito	ored due to non operati	onal GTGs				
6	Jun-23	BDL	BDL	16.80				
7	Jul-23	BDL	BDL	17.20				
8	Aug-23	Not monito	ored due to non operati	onal GTGs				
9	Sep-23	BDL	BDL	16.50				
10	Oct-23							
11	Nov-23							
12	Dec-23							
	Range (Jan-23 to Sept-23)	BDL	BDL	16.3-17.2				

BDL: Below Detection Level.

NOISE LEVEL REPORT

Crno	Company I have the state of the		Jan-23 Feb-23		Mai	Mar-23 Apr-23		May-23 Jun-23		Jul-23		Aug-23		Sep-23		Oct-23		Nov-23		Dec-23							
Sr.no.	Location	Unit	Limit	L _{day}	L _{night}	L _{day}	L_{night}	L _{day}	L _{night}	L _{day}	L_{night}	L _{day}	L _{night}	L _{day}	L_{night}	L _{day}	L _{night}	L _{day}	L_{night}	L _{day}	L _{night}	L _{day}	L_{night}	L _{day}	L _{night}	L _{day}	L _{night}
1	North	decibel	Day-75 db Night-70db	52.6	43.6	51.3	44.6	52.3	46.3	54.6	48.4	55.2	48.5	54.1	47.6	55.3	48.3	51.2	47.2	52.6	58.4						
2	East	decibel	Day-75 db Night-70db	51.1	41.8	52.3	41.6	55.4	42.8	56.7	43.6	54.5	43.8	55.1	44.1	56.3	46.5	53.4	46.1	52.3	45.6						
3	West	decibel	Day-75 db Night-70db	52.6	42.5	55.4	42.8	56.3	44.1	58.1	46.1	57.2	45.7	56.9	46.8	55.2	44.8	51.7	42.5	50.4	40.7						
4	South	decibel	Day-75 db Night-70db	51.8	42.7	52.6	41.8	51.8	42.7	52.3	44.2	51.6	42.6	52.3	44.3	52.4	46.2	55.6	44.6	51.7	42.2			·			

GROUND WATER QUALITY STATUS REPORT

Sr.no.	Parameter	Unit	Ma	r-23	Jur	n-23	Sep)-23	Dec	Dec-23		
31.110.	r alallietei	Offic	GW1	GW2	GW1	GW2	GW1	GW2	GW1	GW2		
1	Temperature	*C	30	29	31	30	29	28				
2	PH	ı	8.76	8.31	8.87	8.58	8.06	8.91				
3	Total Dissloved Solids (TDS)	mg/L	2040	2290	3206	3012	1406	1308				
4	Chlorides as CL	mg/L	589.4	570.5	906.1	553.3	36.6	36.8				
5	Sulphate as SO4	mg/L	164.2	392.6	210.5	350.5	158	220				
6	BOD (5 days @ 20°C)	mg/L	BDL	BDL	3	4	BDL	BDL				
7	COD	mg/L	BDL	BDL	13.3	16.4	BDL	BDL				
8	Oil & Grease	mg/L	BDL	BDL	BDL	BDL	BDL	BDL				
9	Phenolic Compound	mg/L	BDL	BDL	BDL	BDL	BDL	BDL				
10	Zinc as Zn	mg/L	BDL	BDL	BDL	BDL	BDL	BDL				
11	Total Chromium as Cr+3	mg/L	BDL	BDL	BDL	BDL	BDL	BDL				
12	Lead as Pb	mg/L	BDL	BDL	BDL	BDL	BDL	BDL				
13	Cyanide as CN	mg/L	BDL	BDL	BDL	BDL	BDL	BDL				
14	Flouride as F	mg/L	1.6	0.94	1.9	1.9	1.2	1.4				
15	Copper as Cu	mg/L	BDL	BDL	BDL	BDL	BDL	BDL				
16	Insecticide	mg/L	Absent	Absent	Absent	Absent	Absent	Absent				
17	Pesticide	mg/L	BDL	BDL	BDL	BDL	BDL	BDL				
18	Mercury as Hg	mg/L	BDL	BDL	BDL	BDL	BDL	BDL				
	ND*: Not detected											

ND*: Not detected

MARINE WATER QUALITY STATUS REPORT

_			Mar-23	Jun-23	Sep-23	Dec-23
Sr.no.	Parameter	Unit	MW	MW	MW	MVV
1	Temperature	*C	29	30	28	
2	PH	-	7.86	8.05	7.75	
3	Color	Co-pt	40	60	70	
4	Total Suspended Solids	mg/L	620	>1000	790	
5	Total Dissloved Solids (TDS)	mg/L	>10000	>10000	>10000	
6	Chlorides as CL	mg/L	>5000	>5000	>5000	
7	Sulphate as SO4	mg/L	>2000	>2000	>2000	
8	BOD (5 days @ 20°C)	mg/L	110	44	40	
9	COD	mg/L	461.9	122.7	148.6	
10	Oil & Grease	mg/L	BDL	BDL	BDL	
11	Phenolic Compound	mg/L	BDL	BDL	BDL	
12	Zinc as Zn	mg/L	0.168	0.177	0.163	
13	Total Chromium as Cr+3	mg/L	0.084	0.096	0.084	
14	Lead as Pb	mg/L	BDL	BDL	BDL	
15	Cyanide as CN	mg/L	BDL	BDL	BDL	
16	Flouride as F	mg/L	BDL	4.95	2.2	
17	Copper as Cu	mg/L	0.066	0.082	0.074	
18	Insecticide	mg/L	Absent	Absent	Absent	
19	Pesticide	mg/L	BDL	BDL	BDL	
20	Mercury as Hg	mg/L	BDL	BDL	BDL	
21	Hexavalent Chromium as Cr+6	mg/L	BDL	BDL	BDL	
22	Nickel as Ni	mg/L	BDL	BDL	BDL	

ND*: Not detected

ANNEXURE –III

CSR DETAILS

PLL has constructed a temple at the site for the local people and has contributed towards infrastructure in the area for roads and drinking water.

Community development and welfare measures are taken. Village Luwara has been jointly adopted along with another nearby industry, as directed by PCPIR Welfare Society. Separate fund allocated for CSR.

Some of the schemes completed/under progress are Health Center (construction & operation), drainage and provision of street lights at Village Luwara. Rupees 75 lakh contributed to PCPIR Welfare Society. Two ladies from Luwara village sponsored for nursing course at Vidhyadeep Community college, Bharuch. Sponsored construction of Sanitation scheme at village Muller. Active participation in other Government initiated community development programs.

Installed 10 nos. Emergency solar lighting at prominent places in village Luwara. Donated Rs.1 lac for Bharuch District Civic centre development. Participated in Govt. scheme on KanyaKelvani. Installation of drainage crossings to remove accumulated water at 4 locations within the village Luvara at a cost of Rs. 0.8 lacs. Construction of approach road in village Lakhigaon, Dahej.

PLL has sponsored 'Mataria Talav drinking water project' of the Bharuch Municipality Corporation. This project is for the supply of sweet drinking water from the Narmada River to the residents of Bharuch city. MD&CEO handed over cheque for Rs. 25 Lacs to the Collector, Bharuch on 13/06/2011 and further, PLL added Rs. 20 Lacs for the 'MatariaTalav drinking water project'

PLL installed 50 nos. Emergency solar lighting at prominent places in village Luwara& 10 nos. Emergency solar lighting at prominent places in village Lakhigam of Vagra Taluka in Bharuch District. Provided School Bus to Primary School at Lakhigam Village and also running Primary Health Center at Luvara Village. PLL constructed Bus-stand and extended Gram Panchayat Bhavan building at Luvara Village.

PLL installed 25 Nos. of Solar lights at prominent places in village Lakhigam and Luwara. Contributed Rs. 20 Lakhs in Akshay Patra mid-day meal scheme at villages in and around Dahej location. Also, contributed Rs. 10.00 Lakhs in Gujarat Lion Conservation Society towards procurement of Vehicle.

Primary health services to Luvara village, Gynec health and Pulse Polio campaign (Pakhajan PHC). PLL supported noble cause of Construction of Storm water drainage at Shravan Chokdi to Jambusar by pass (over bridge) in Bharuch. This project is executed under District Collector office.

Request from CDHO (Chief District Health Officer) was received to participate in various health initiatives. PLL agreed during meeting with DM to provide the ambulance for PHC, Pakhajan Village of Vagra Taluka. PLL is supporting Luvara School for reference books, uniform, school picnic and creating awareness on environment, health, safety and security aspects through various programs regularly, rewarding bright students etc. PLL celebrated Shala Pravesh Utsav at Luvara School and distributed tool box to children.

Bharuch has problem of solid waste management and garbage disposal. To improve on cleanliness of the town, PLL is supporting initiative of GREEN BHARUCH CLEAN BHARUCH by donating two dumper placer worth Rs. 23.94 Lakh.

Due to delay in recruitment of teachers, primary schools in and around Dahej has 40% teaching staff. To support education by deploying young educated teachers, PLL sponsored 14 teachers in 4 schools of villages of Dahej, Lakhigam and Luvara.

PLL constructed 11hosues of homeless tribes in Luvara village at a cost of 25 Lakh. PLL initiated drive to make Luvara open defectaion free by sponsoring toilets for 172 houses at a cost of Rs. 17.2 Lakh.

As a part of initiate for Swachh Bharat Abhiyan, PLL constructed five toilet blocks for school at Lakhigam, Luvara, Ambetha, Jageshwar & Dahej. Also, PLL has constructed 91 Toilet blocks at an estimated expenditure of Rs. 172 Lakhs for various schools in fifteen district of Assam in co-ordination with Rashtriya Madhiyamik Siksha Abhiyan (RMSA).

Cancer screening done (Pep and Breast) for female above 18 years at Luvara village. Establishment of equipment for Ultra Sonography Ward done at General/Civil Hospital, Bharuch. Motivational Awards (Academics and punctuality), School kit and reference books given for Luvara School students. Nutrition and clothing kit (105 nos.) was given to under nourished baby and mother.

PLL has sponsored Drawing competition, Educational tour and uniform distribution at Primary School Luvara. PLL sponsored Medical Equipment such as Eye sight testing, ECG Machine, Spirometer, Pulse Oxymeter etc. to Luvara Primary Health Centre. PLL also celebrated Swatch Bharat Pakhwada during 16th June, 2016 to 30th June, 2016 in co-ordination and consultation with neighboring villages, communities, schools etc.

The launch of Project Vidhyagam was organized in Luwara Primary School wherein a classroom library for std. 7 & 8 students is setup. About 130 books (syllabus and general reading including comics, biographies, story books, general knowledge, science fiction in Gujarati, Hindi and English language) has been kept in the library. The idea behind this project is that students develop interest in reading and thus studying. The PLL Disha Ladies Club organized for food and distribution of educational kits for 65 girls in the Orphanage in Bharuch on 11th Sept 2016. A focused group discussion on importance of hygiene and cleanliness was organized by Ladies club members as well.

Roofing item worth Rs. 2 Lacs was provided to the Gram Panchayat Office of Luwara Village for construction of house for 10 tribal families living below the poverty line. This material consisted of cement roof, channel, and hooks. It is expected that the construction of houses will be done by mid-January 2017.

Petronet LNG Limited celebrated the World Sight Day on 13th October 2016 by organizing the Eye Screening Camp for contractual labor at the company premises. The camp was organized in association with Wockhardt Foundation and about 200 labor and 60 employees participated in the same. During the camp; 125 specs and 60 unit of drops were distributed to beneficiaries based on assessment by Doctors.

On the occasion of 147th birth anniversary of Father of Nation Shri Mahatma Gandhi Health and Hygiene talk, Swachhta Selfie Campaign, Drawing Competition at Govt. High School, Lakhigam and other activities were organized as part of Swachh Bharat Abhiyaan.

It is observed that there is a shortage of regular teachers in local schools and severely hampering the quality of education of poor children in schools. To mitigate this problem, PLL has started supporting para teachers in local school and ensuring improvement in quality of education in local schools.

PLL CSR team participated in world school day celebration on 23 March, 2017. As a part of celebration PLL has distributed Uniforms to Std. 8th Students. It was decided to provide two pair of uniforms to all students in school. The uniforms were prepared by Sardar Mahila Vikas Mandal a group of tribal women for employment generation and livelihood opportunity. PLL provided work order worth of Rs. 2,23,980/-

As the students studying in primary schools are coming from BPL and poor families, most of the families are not able to afford educational tours for their children. Every year school is organizing such tour sponsored by PLL. Students will get exposures to various places and gain experience. About 150 students get benefit of this tour and

places covered like Dwarka, Somnath, Porbandar, Smruti Mandir, Naheru Planetorium, Sasan Gir etc.

PLL had sponsored community mass marriage of weaker community, participated in Shala Pravesh Utsav 2017, planted 150 of trees in nearby villages, distributed food packages during water logging observed at nearby villages, supported empowerment of Special children, engaged contractor for repair and maintenance of Toilets in nearby School, arranged cessions for awareness on solid waste management at school.

PLL supported 10th Special Olympics, Bharuch in January, 2018, sponsored project "Kaushal Setu" Skill Development Program with CIPET, Ahmedabad and trained 100 underprivileged youth, supported educational tour for Primary School of Luvara Village, provided para-teachers at school of nearby villages, sponsored community mass marriage of weaker community, supported "Startup Village" project towards Rural Youth Entrepreneurship Development Program, Supporting Swachh Bharat Abhiyan by District Administration Bharuch (Heritage Walk).

PLL signed MoA with Samagra Shiksha Abhiyan, Department of Education, Govt. of Gujarat on 23rd Jan. 2019 at Govt. Primary School, Luvara village for the Development of Primary School at Luvara Village. PLL supported District Level Special Olympics Games which was organized on 23rd February 2019. Around 250 special children, 150 volunteers including PLL volunteers and coaches participated during the event.

(July, 2019 to Dec. 2019)

PLL has signed MoU with ALIMCO to provide Aids and Equipment to disables of Bharuch District. PLL has signed MoU with Wockhardt Foundation to run Mobile Medical Unit (MMU) in nearby villages of PLL plant area. PLL has signed MoU with NHFDC to provide skill training to disable youth of Bharuch District. PLL has supported relief camp for affected community near Lakhigam during monsoon season.

(Jan.2020 to June 2020)

PLL has conducted assessment camps at Jambusar and Vagra Taluka of Bharuch Distrcit to Aids and Equipment to disables. Kaushal Setu Skill Training with CIPET Ahmedabad 78 candidates have complated the training and 90% of them got job with the salary range of Rs. 9000 to Rs. 12000. PLL has conducted District Level Special Olympics in parnership with Kalrav Trusy Bharuch and Special Olympics, Gujarat. As a part of COVID-19 pendemic response, PLL has contributed Rs. 34.00 lakhs to

District Health Office, Bharuch to proque PPE Kits, Masks and Senitise materils for COVID-19 worriers. PLL has provides 4300 nos. of Ration kits worth of Rs. 25.00 lakhs to Migrant Labours, and Poor Families of nearby villages. Petronet LNG Limited (PLL) under its CSR initiatives aims at distributing 1,00,000 face masks to the migrant labor communities, slum dwellers, nearby hospitals, local police authorities & Government Offices to combat COVID-19 in the Bhaurch District of Gujarat.

(July 2020 to December 2020)

PLL has supported Construction of Priamry School, at Luvara village worth of Rs. 1,71 Crore. Construction is about to complete by March, 2021. PLL has distributed aids and equipment to about 250 disable beneficiaries at Jambusar and Vagra Taluka of Bharuch District. As a part of COVID-19 pandemic response, in addition to supporting District Health Office (CDHO) and Distributing Rations Kits to to Migrant Labours, and Poor Families of nearby villages, PLL has prepared 1,00,000 cotton masks through Women SHGs of Bharuch Distrcit. About 80 women got indirect employment during pandemic through this initiative. These masks were distributed among local communities of nearby villages, health workers, labour community, Nagarpalika Sawachhta Karmchari, Special Children and their families, Vegetable vendors, Local Police authorities, Government Offices, Security Guards, PLL employees also participated in mask distribution initiative. These masks were made of Cotton considering it environment aspect for reusable and bio-degradable properties.

(January, 2021 to June, 2021)

PLL/PLF has signed agreement with Wockhardt Foundation to run Mobile Medical Unit (MMU) in nearby villages of PLL plant area. This MMU is providing its services to nearby villages like Lakhigam, Navi Nagari, Luvara, Jageshwar, Ambetha. More than 5500 patients have been benefited during last six months. PLL/PLF has signed agreement with NHFDC to provide skill training to disable youth of Bharuch District. First batch of 30 candidate started from April, 2021. . PLL/PLF has signed agreement with MOKSHDA to install environment friendly green crematorium system to reduce excessive use of wood. The works are under progress, Construction of Govt. Primary School at Luvara village with 12 classrooms and modern amenities worth of Rs .1.71 Crs. and Construction of 24 Nos. of widow quarters for BSF worth of Rs. 5.87 Crs. are going to completed by end of July, 2021. PLL/PLF skill training partner CIPET, Ahmedabad has completed skill training of 75 candidates and remaining 25 candidates are under progress. Candidate have secured job of Rs. 10,000 per month to Rs. 15,000 per month post completion of training programme. Most of the CSR projects got delayed due COVID-19 restrictions.

(July, 2021 to December, 2021)

PLL/PLF has signed agreement with Wockhardt Foundation to run Mobile Medical Unit (MMU) in nearby villages of PLL plant area. This MMU is providing its services to nearby villages like Lakhigam, Navi Nagari, Luvara, Jageshwar, Ambetha. More than 8500 patients have been benefited during last six months. PLL/PLF has signed agreement with NHFDC to provide skill training to disable youth of Bharuch District. First batch of 30 candidate started from April, 2021 and second batch of 20 candidates started in August, 2021 and both batches have been completed during December, 2021. PLL/PLF has signed agreement with MOKSHDA to install environment friendly green crematorium system to reduce excessive use of wood. The works are under progress, Construction of Govt. Primary School at Luvara village with 12 classrooms and modern amenities worth of Rs. 1.71 Crs. and Construction of 24 Nos. of widow quarters for BSF widow's worth of Rs. 5.87 Crs. are completed. PLL/PLF skill training partner CIPET, Ahmedabad has completed skill training of 93/100 candidates. Candidate have secured job of Rs. 10,000 per month to Rs. 15,000 per month post completion of training programme. PLL has signed agreement with Bharuch Nagarpalika to provide support for Disaster Management and Swachh Bharat Abhiyan, Bharuch Nagarpalika would procure one fire tender and Road sweeping machine with the financial support of Rs. 1.93 Cr. under PLL CSR Initiatives. PLL has signed an agreement with Gujarat CSR Authority (GCSRA) for construction of Panchayat Bhayan at Lakhigam village. PLL has supported Development of Green Zone beneath newly constructed flyover bridge at Bharuch City.

(January, 2022- June, 2022)

PLL/PLF has signed agreement with Wockhardt Foundation to run Mobile Medical Unit (MMU) in nearby villages of PLL plant area. This MMU-1 is providing its services to nearby villages like Lakhigam, Navi Nagari, Luvara, Jageshwar, Ambetha. More than 15000 patients have been benefited during last six months. PLL/PLF has signed agreement with NHFDC to provide skill training to disable youth of Bharuch District. First batch of 30 candidate started from April, 2021 and second batch of 20 candidates started in August, 2021 and both batches have been completed during December, 2021. This project benefited 50 disable persons with computer skill, Certificate distribution held during June, 2022. PLL/PLF has signed agreement with MOKSHDA to install environment friendly green crematorium system to reduce excessive use of wood. The works are under progress, Construction of Govt. Primary School at Luvara village with 12 classrooms and modern amenities worth of Rs. 1.71 Crs. and Construction of 24 Nos. of widow quarters for BSF widow's worth of Rs. 5.87 Crs. are completed. PLL/PLF skill training partner CIPET, Ahmedabad has completed skill training of 93/100 candidates. Candidate have secured job of Rs. 10,000 per month to Rs. 15,000 per month post completion of training programme.

PLL has singed a new agreement with CIPET, Ahmedabad to train 400 candidates in CNC Machine and Plastic Product Manufacturing. First batch of 50 candidate enrolled and initiated. PLL has signed agreement with Bharuch Nagarpalika to provide support for Disaster Management and Swachh Bharat Abhiyan, Bharuch Nagarpalika would procure one fire tender and Road sweeping machine with the financial support of Rs. 1.93 Cr. under PLL CSR Initiatives. PLL has signed an agreement with Gujarat CSR Authority (GCSRA) for construction of Panchayat Bhavan at Lakhigam village with financial support of Rs. 1.13 Crs.. PLL has supported Development of Green Zone beneath newly constructed flyover bridge at Bharuch City with financial support of Rs. 5.00 lakhs. PLL has supported development of Sports facility by Police Department, Bharuch with financial support of Rs. 5.00 lakh. PLL has supported Medical Equipments to Kasturba Hospital, Seva Rural Jhagadia with financial support of Rs. 5.00 lakh. PLL has provided support to Seva Yagaya Samiti for Strengthening of Facilities for Orphan/destitute Old Age Patients at Civil Hospital, Bharuch for Rs. 5.00 lakh. PLL has partnered with National Youth Foundation to Support for School Health Check-Up Program' at 48 Schools of Vagra Taluka, Dist. Bharuch Gujarat for Rs. 19.92 lakh.

(July, 2022- December, 2022)

PLL/PLF has signed agreement with Wockhardt Foundation to run Two Mobile Medical Unit (MMU) in nearby villages of PLL plant area. This MMU-1 is providing its services to nearby villages like Lakhigam, Navi Nagari, Luvara, Jageshwar, Ambetha. MMU-2 is providing services to Dahej, Suva, Rahiyad, Vav, Vadadla, Kadodar and Sambheti More than 30000 patients have been benefited during last six months. PLL has singed a new agreement with CIPET, Ahmedabad to train 400 candidates in CNC Machine and Plastic Product Manufacturing, First batch of 50 candidates and second batch of 45 candidates enrolled and initiated. PLL skill training partner CIPET, Ahmedabad has completed skill training of 39 candidates. Candidate have secured job of Rs. 10,000 per month to Rs. 15,000 per month post completion of training programme. PLL has signed an agreement with Gujarat CSR Authority (GCSRA) for construction of Panchayat Bhavan at Lakhigam village with financial support of Rs. 1.13 Crs. The Construction works are under progress. PLL has partnered with National Youth Foundation to Support for School Health Check-Up Program' at 48 Schools of Vagra Taluka, Dist. Bharuch Gujarat for Rs. 19.92 lakh. This programme successfully completed about 6500 students benefited from this initiative. PLL had partner with Blind People's Association and Torch It to distribute 1000 assistive devises to Divyang Jans of Gujarat State, The Project successfully completed with distribution in various interior districts of Gujarat State.

PLL has celebrated Swachhta Pakhwada 2022 with Say no to Plastic theme, distributed about 20,000 cotton bags prepared by SHGs and various awareness initiatives in local villages. PLL has celebrated Har Ghar Tiranga 2022 Abhiyan, and distributed about 10,000

National Flags prepared by SHGs in local villages. PLL has supported Installation of Dishwasher Machine at Asmita Vikas Kendra, Tralsa (Bharuch) worth of Rs. 4.75 Lakhs.

(January, 2023- September, 2023)

PLL has signed agreement with Wockhardt Foundation to run Two Mobile Medical Unit (MMU) in nearby villages of PLL plant area. This MMU-1 is providing its services to nearby villages like Lakhigam, Navi Nagari, Luvara, Jageshwar, Ambetha. MMU-2 is providing services to Dahej, Suva, Rahiyad, Vav, Vadadla, Kadodar and Sambheti More than 60000 patients have been benefited during last six months.

PLL has singed a new agreement with CIPET, Ahmedabad to train 400 candidates in CNC Machine and Plastic Product Manufacturing. PLL skill training partner CIPET, Ahmedabad has completed skill training of 110 candidates. 90% Candidates have secured job of Rs. 10,000 per month to Rs. 15,000 per month post completion of training programme.

PLL has signed an agreement with Gujarat CSR Authority (GCSRA) for construction of Panchayat Bhavan at Lakhigam village with financial support of Rs. 1.13 Crs. The Construction works are under progress.

PLL has signed an agreement with Gujarat CSR Authority (GCSRA) for construction of Govt. Primary School Building at Lakhigam village with financial support of Rs.2.41 Crs. The building plan, design and estimates preparation under progress.

PLL has signed an agreement with Vikas Centre for Development for Pond Redevelopment at Luvara village with project cost of Rs. 95.00 lakh. This project would ensure preservation of natural resources, ground water recharged and reduce salinity in this area.

PLL has signed an Agreement with Ekal Gramothan Foundation to Support Basic Computer Education in Interior Tribal Villages of Narmada and Bharuch District. About 300 youth gets trained on basic computer education.

PLL has singed an MoU with District TB Office, Bharuch and Seva Yagya Samiti for Pradhan Matri TB Mukt Bharat Abhiyan. PLL is supporting nutrition kit for 300 TB patients of Bharuch Taluka for six month with project cost of Rs. 18.00 lakh.

PLL has supported District Level Special Olympics for Special Children in Bharuch District. Every Year about 250 special children participate in 25 different sports games. Winners gets chance to represent at State and Nation event.

PLL has supported Development of Sprots Ground at Govt. High School, Lakhigam. PLL has supported women empowerment through livelihood support for Papad making Gruh udhyog. PLL has supported development of Garden and Recreation area at Luvara village.

PLL has supported fisherman community in local area through distribution of Fishing Kit which is useful for seasonal fishing activities for local community.

PLL CSR & HSE Team has conducted Community Awareness Program on Industrial Safety, and Fire Safety in local Schools and Villages.

PLL has celebrated Swachhta Pakhwada 2023 and conducted various awareness programs on Health and Sanitation, Medical Check ups in Schools and Villages, Swachhta Pledge, Wall Painting in villages, Nukkad Natak, Employee Quiz, Painting Competition, Reels Competition, Beach Cleaning etc. It was 15 days long celebration involving 35 stakeholders and more than 1700 participants.

PLL has extended support for flood affected area of Bharuch district by providing Mobile Medical Unit and 500 Ration Kits to District Administration, Bharuch.

PLL supported two Mobile Medical Unit in partnership with Wockhardt Foundation is providing its services in 10 nearby villages on daily basis and facilitated medical services free of cost to more than 3000 patients on monthly basis.

CSR Activities Glimps of July, 2022-December, 2022.







Kaushal Setu Skill Training – CIPET Ahmedabad, MOA Signed (P-III)









Mobile Health Unit (MHU) (Wockhardt Foundation)









Promote fitness and encouragement of sports activities by Police

Department, Bharuch





Agreement Signed with GCSRA for Construction of Panchayat Bhavan at Lakhigam village







Swachh Bharat with Bharuch Nagarpalika













Visit of Seva Rural Jhagadiya



Distribution of 1000 Saarthi Assistive Devices to 1000 Blind persons in Gujarat
State

















Certificate Distribution for NHFDC Skill Training for Disables





Handover Old age care facility to Seva Yagya Samiti





Visit of Ashmita Vikas Kendra, Tralsa





Construction of Panchayat Bhavan, Lakhigam





Visit of IIT-Gandhinagar



Skill Development Workshop on for promotion of Art & Culture





Har Ghar Tiranga Celebrations





Free School Health Care Camps at 48 Govt, Schools of Vagra Taluka













CSR Activities Glimpse from January 2023, to September, 2023.

Kaushal Setu Skill Training – CIPET Ahmedabad, MOA Signed (P-III)













Mobile Health Unit (MHU) (Wockhardt Foundation)













Ekal on Wheel, Ekal Gramothan Foundation









TB Mukt Bharat Abhiyan


















Distribution of Fishing Kits at Luvara Village









MoA for Construction of Govt. Primary School, Lakhigam Village



Safety Awarness at Luvara Village





Redevelopment of Pond at Luvara Village









Swachhta Pakhwada 2023









Swachhta Hi Seva - 2023









MMU Services in Flood Affected Areas



Ration Kit Handover to District Administration, Bharuch











SECTION-2 DOCUMENT No. A324-000-16-46-DB-01 Rev. 0

Page 1 of 17

ENGINEERING DESIGN BASIS (STATIC EQUIPMENT)

PROJECT: LNG TERMINAL AT DAHEJ

CLIENT: M/s PLL

JOB NO.: A324

(EIL) (PLL)

Rev. No	Date	Purpose	Prepared by	Checked by	Approved by
Α	25-05-2012	ISSUED FOR CLIENT'S COMMENTS/APPROVAL	RS	TG	RKT
0	07.09.2012	ISSUED AFTER CLIENT COMMENTS INCORPORATED	RS	TG	RKT



SECTION-2 DOCUMENT No. A324-000-16-46-DB-01 Rev. 0

Page 2 of 17

CONTENTS

DESCRIPTION	PAGE NO
FOREWORD	3
PART - 1 (OWNER'S REQUIREMENTS)	4
PART – 2 (DESIGN PHILOSOPHY)	6



SECTION-2 DOCUMENT No. A324-000-16-46-DB-01 Rev. 0

Page 8 of 17

1.0 REFERENCED PUBLICATIONS

a) Codes and Standards:

The following codes and standards in their latest edition including latest addenda as on the date of first issue of this design basis shall be followed unless otherwise specified in the requisition for the design, fabrication, inspection and testing of Vessels, Double Wall Storage Tanks, Air coolers & heat exchangers:

ASME SEC. VIII DIV.1 For Pressure Vessels, Heat

Exchangers

ASME SEC. II For material specification
ASTM For material specification

ASME SEC. V Non Destructive Examination

ASME SEC. IX For welding

ASME B31.3 Process piping

BS EN 14620 PART I TO V Flat bottom, vertical, cylindrical

tanks for storage of refrigerated, liquefied gases with operating temperatures between 0° C and (-)

165° C

BS 8110 + Amendements Structural use of concrete

BS EN 1473 Installation and equipment for LNG-

design of onshore installations

API 620 For Low Pressure Storage Tanks

API 2000 Venting atmospheric and low

pressure storage tanks, Non

refrigerated and refrigerated

API 2003 Protection against ignitions arising

out of static, lightning & stray

currents

API 678 Accelerometer Based Vibration

Monitoring System - Reaffirmed

(1987)

API 2550 Standard Methods for

Measurements and calibration of

upright cylindrical tanks

ACI 373 Design & construction of circular

prestressed concrete structures



SECTION-2 DOCUMENT No. A324-000-16-46-DB-01 Rev. 0

Page 9 of 17

ACI 305R Hot weather concrete

ASTM 549 Perlite loose fill insulation

NFPA 59A Production, storage & handling of

LNG

NFPA 70 National Electric Code

NFPA 780 Standard for Installation of

Lightning protection system

tensioning system

PI-201-77 Compacted density

OISD 194 Standard for the storage and

handling of LNG

IS: 875/SITE DATA For wind load consideration

IS: 1893/SITE DATA For seismic design consideration
ASME B 16.5 Steel Pipe flanges and pipe fittings

ASME B 16.47 For large diameter flanges

ASME B 16.20/ B 16.21 For gaskets

TEMA Class R For shell and tube Exchanger

API 661 For Air Cooled Exchanger

IS 800 For Air Cooled Exchanger

Structural Design

b) Statutory Provisions:

National laws and statutory provisions together with any local by-laws for the state shall be complied with. Static and Mobile Pressure Vessel (SMPV) rules and OISD norms as applicable shall also be complied with.

2.0 DESIGN PHILOSOPHY / GENERAL CRITERIA

Equipment shall be designed in compliance with the latest design code requirements and applicable standards/ specifications. All design calculations shall be performed considering all applicable loads for erection, operating and hydro test conditions.

2.1 Full Containment with Prestressed Concrete Outer Tank Wall

The storage tanks are to be above ground, flat bottom, and vertical full containment Prestressed cylindrical type. The under face of the concrete slab shall be minimum two meter above the ground, contractor for Storage Tank during detail engineering shall work out the actual height of the concrete slab.

A concrete outer tank and a roof constructed of reinforced concrete with carbon steel vapor barriers on the inside of the wall & base slab.





Certificate of Conformity

Standard: Petroleum and Natural Gas Regulatory Board (Codes of Practices for Emergency Response and Disaster Management Plan (ERDMP) Regulations, 2010 and 2020.

Certificate Number: BOSAI/0157

Certificate Holder: Petronet LNG Ltd., Dahej LNG Terminal.

Scope: Review and implementation of ERDMP as per the PNGRB Regulations

This is to certify that BOSAI SAFETY PRIVATE LIMITED, approved TPIA by PNGRB vide Registration No. PNGRB/Tech/11-TPIA/(3)/2021(P-3506) dated 09.11.2021 have reviewed and assessed the ERDMP document prepared by Petronet LNG Ltd., Plot No 7/A, GIDC Industrial Estate, Dahej - 392130 and found the same in conformity with the Petroleum and Natural Gas Regulatory Board (Codes of Practices for Emergency Response and Disaster Management Plan (ERDMP) Regulations, 2010 and 2020.

The audit team conducted site assessment visit on 29.09.2022 & 30.09.2022 at **Petronet LNG Ltd., Dahej LNG Terminal** to review implementation of ERDMP as per the requirement and found the same to be compliant.

This certificate is being issued to **Petronet LNG Ltd.**, **Dahej LNG Terminal** for their compliance of ERDMP documents as per PNGRB Regulations. 2010 and 2020.

Issued on:12/10/2022, Valid till:11/10/2025

Singh Singh Date: 2177-1017 ETV Singh Singh

(Note: This Certificate is valid for maximum 3 years from the date of issue or till any major Modification/ Revamp in the reclity or as per directives of PNGRB whichever is earlier.)

G-405, C58/23, INDIAN OIL APARTMENT, NOIDA-201309, Mob: 9868920846, bosaisafety@gmail.com



Dahej Expansion Phase IIIA LNG Regasification Facilities PLD3A/R



F&G Mapping Study

PROJECT NAME : DAHEJ EXPANSION PHASE – IIIA

LNG REGASIFICATION FACILITIES

OWNER : PETRONET LNG LTD







Dahej Expansion Phase IIIA LNG Regasification Facilities PLD3A/R



ISSUE DATE: 17.04.2015

F&G Mapping Study Report

Page 2 of 104 Rev.: 1

TABLE OF CONTENTS

1	INTRODUCTION	4
2	STUDY OBJECTIVES AND SCOPE	4
2.1 2.2 2.3	OBJECTIVESCOPE OF WORKAPPLICABLE CODES AND STANDARDS	4
3	TERMINOLOGY	6
3.1 3.2	DefinitionsABBREVIATIONS	
4	STUDY APPROACH	6
4.1 4.2 4.3 4.4	OVERVIEW OF F&G MAPPING METHODOLOGY 3D MODEL IMPORT FLAME MAPPING ASSESSMENT FLAMMABLE GAS MAPPING ASSESSMENT	7 9 16
5	MAPPING ANALYSIS	23
6	LNG TANK AREA	25
6.1 6.2	FLAME MAPPINGFLAMMABLE GAS MAPPING	
7	HP PUMP AND RECONDENSER AREA	40
7.1 7.2	FLAME MAPPINGFLAMMABLE GAS MAPPING	
8	BOG COMPRESSOR AREA	52
8.1 8.2	FLAME MAPPINGFLAMMABLE GAS MAPPING	
9	STV AREA	62
9.1 9.2	FLAME M APPINGFLAMMABLE G AS M APPING	
10	LNG DRAIN DRUM (TLF) AREA	70
10.1 10.2	FLAME MAPPINGFLAMMABLE GAS MAPPING	
11	LNG DRAIN DRUM (PROCESS) AREA	75
11.1 11.2	FLAME MAPPINGFLAMMABLE GAS MAPPING	79
12	TRUCK LOADING FACILITY (TLF) AREA	81
12 1	FLAME MAPPING	81



Dahej Expansion Phase IIIA LNG Regasification Facilities PLD3A/R



ISSUE DATE: 17.04.2015

F&G Mapping Study Report

Page 3 of 104 Rev.: 1

12.2	FLAMMABLE GAS MAPPING	87
13	GAS METERING STATION AREA	92
13.1	FLAME MAPPING	
13.2	FLAMMABLE GAS MAPPING	96
14	TIE-IN POINTS IN INTERCONNECTING AREA	99
14.1	FLAME MAPPING	99
15	CONCLUSIONS	103



Petronet LNG Limited

GIDC Industrial Estate, Plot No. 7/A, Dahej, Taluka : Vagra, Dist. Bharuch (Gujarat) - 392130 (India)

Tel.: 02641 - 670200 / 257 www.petroneting.com CIN: L74899DL 1998PLC093073 GST No.: 24AAACP8148D1ZM

Date: April 12, 2023

Ref.: PLL/DHJ/HSE/GPCB/2023/02

GPCB XGN ID: 15479

To,

Gujarat Pollution Control Board Paryavaran Bhavan Sector-10 A GANDHINAGAR – 382 010

Sub: Environmental Statement for the financial year April 2022 to March 2023

Dear Sir,

Enclosed Please find Environmental Statement (FORM – V) for the financial year April 2022 to March 2023 for your kind perusal.

Thanking you,

Yours faithfully,

For Petronet LNG Limited

S B Singh

S B Singh ED (Plant Head)

ED (Plant Head), Petronet LNG Limited, Dahej Terminal-392130

Encl: As above

Copy to:

Gujarat Pollution Control Board, Bharuch

P.O. 682508, Kochi (INDIA) Tel.: 0484-2502268

FORM-V ENVIRONMENTAL STATEMENT (See rule 14)

Environmental Statement for the financial year ending with 31st March 2023

PART - A

i. Name and address of the owner/occupier of the industry operation or process:

Mr. S B Singh ED (Plant Head) M/s Petronet LNG Limited Plot.7/A, GIDC Industrial Estate Dahej, Taluka Vagra Dist. Bharuch – 392130 Ph. 02641-670299/201

ii. Industry category Primary-(STC Code) Secondary-(STC Code)

Not Applicable.

- iii. Production capacity Dahej Unit.
 - 20 MMTPA (Million Metric Tons per Annum) Regasification Capacity

Receipt of LNG through Ship, storage, Regasification and Dispatch of RLNG and LNG

- iv. Year of establishment: 2nd April, 1998
- v. Date of the last environmental statement submitted: 30th May 2022

PART - B

Water and Raw Material Consumption:

i. Water consumption in m³/d:

Process

: Nil

Cooling

: Nil

Domestic

: Nil water intake from GIDC.

Avg.118 m3/day water reused for domestic water from

condensate water generation.

	Process water consumption per unit of product output			
Name of Products	During the previous	During the current		
	financial year	financial year		
Regasified Liquefied Natural gas (RLNG)	Nil	Nil		

ii. Raw material consumption:

Name of raw	Name of Products	· ·	v material per unit of tput	
materials*		During the previous financial year	During the current financial year	
		(F.Y. 2021-22)	(F.Y. 2022-23)	
1. Liquefied Natural Gas (LNG)	RLNG	14.4135 MMTPA	12.9335 MMTPA	
		19873.68 MMSCM of send out RLNG	17616.56 MMSCM of send out RLNG	
MMSCM = Million Metric Standard Cubic Meter				
MMTPA = Million Metric Ton per Annum				

^{*} Industry may use codes if disclosing details of raw material would violate contractual Obligations, otherwise all industries have to name the raw materials used.

PART – C
Pollution discharged to environment/unit of output:
(Parameter as specified in the consent issued)

Pollutants	Quantity of Pollutants discharged (mass/day)	Concentration of Pollutants discharged (mass/volume)	Percentage of variation from prescribed standards with reasons.
(a) Water	No process effluents generated	Not Applicable	Not Applicable
(b) Air Stack emissions from Gas Turbine Generator EDG Stacks		PM: BDL** SO ₂ : BDL NOx: 17.3 ppm PM: 88 mg/Nm3 SO ₂ : 37 ppm NOx: 46 ppm	Concentration of pollutants discharged is well within the GPCB norms.

^{**} BDL= Below detection limit

PART - D HAZARDOUS WASTES

(as specified under Hazardous and Other Wastes (Management & Trans boundary Rules,2016)

Tules,2010)		
	Total Qu	uantity (Kg)
	During the previous	During the current
Hazardous Wastes	financial year	financial year
(Disposed)	(F.Y. 2021-22)	(F.Y. 2022-23)
1. From Process	Nil	Nil
2. From Pollution Control Facilities	Nil	Nil
3. Used oil	2725 Liters	2124 Liters
Waste Residue containing Oil	967 Kgs	1101 Kgs
5. Insulation Waste	Nil	Nil
6. Paint Waste	Nil	Nil
7. Contaminated Empty barrels and drums	73 Nos (400 Kgs)	310 Nos(795 Kgs)

PART- E

SOLID WASTES

	Total Q	uantity (Kg)
Solid Wastes	During the previous	During the current
	financial year	financial year
	(F.Y. 2021-22)	(F.Y. 2022-23)
a. From process	Nil	Nil
3		
b. From Pollution Control	Nil	Nil
Facility		
c. (1) Quantity recycled or re-	1.00	3.00
utilized within the unit.	Nil	Nil
(0) 0 11	S.111	.
(2) Sold :	Nil	Nil
(2) Diamond:		
(3) Disposed: a) E Waste	2270 Kg	1030 Ka
a) E vvasie	2370 Kg	1930 Kg

PART - F

Please specify the characteristics (in terms of concentration and quantum) of hazardous as well as solid wastes and indicate disposal practice adopted for both these categories of wastes.

Hazardous waste: 1. Used oil 2124 Liters (Disposal through GPCB approved Recycler/ Preprocessor, M/s R.K. steel, Bharuch)

Solid Waste : 1. Waste residue containg oil(Cotton waste) of 1101 Kgs dispossed to approved incineration site of M/s Bharuch Enviro Infrastructure

(BEIL), Dahei for incineration process.

2. 310 Nos (795Kg) Contaminated Empty barrels, drums, carbovs, are send

to approved decontamination facility of M/s Vikas Enterprise.

E-Waste : Total 1930 Kg E - waste dispossed to GPCB approved agency, M/s

Earth E Waste Managemnet Pvt. Ltd., Surat

Used Batteries: Total 18 nos batteries are disposed off as per Batteries Waste

Management Rules, 2022.

PART - G

Impact of the pollution control measures taken on conservation of natural resources and consequently on the cost of production.

Regular Environmental monitoring is carried out through GPCB approved agency. (M/s. Unistar Environment & Research Labs Pvt. Ltd. Vapi) and monitored results are well within the consent limit

PART - H

Additional measures/investment proposal for environmental protection including abatement of pollution.

The total Green Belt area approximately 1,66,000 Sq. meters has been allocated in and around periphery wall. Whereas, PH-I & PH-III green belt has been developed and maintained and the PH-III green belt (57,000 Sqm) area development has been initiated. In addition to this, the total lawns/ green cover developed & maintained till date is 30000 Sq.m.

S.No	Financial Year	Amount Spent (Rs. In Lacs)	Purpose of Investment
1	2009-10	33.22	Development & maintenance of Green belt and Mangrove Plantation during the year.
2	2010-11	55.00	Development & maintenance of Green belt and Mangrove Plantation during the year.
3	2011-12	93.31	Development & maintenance of Green belt and Mangrove Plantation during the year.
4	2012-13	109.57	Development & maintenance of Green belt and Mangrove Plantation during the year.
5	2013-14	95.20	Development & maintenance of Green belt and Mangrove Plantation during the year.
6	2014-15	88.83	Development & maintenance of Green belt and Mangrove Plantation during the year.
7	2015-16	42.20	Development & maintenance of Green belt and Mangrove Plantation during the year.
8	2016-17	77.96	Development & maintenance of Green belt and Mangrove Plantation during the year.
9	2017-18	71.08	Development & maintenance of Green belt during the year.
10	2018-19	60.93	Development & maintenance of Green belt
4.4	0040.00	itunie a a .a	during the year.
11	2019-20	51.11	Development & maintenance of Green belt during the year.
12	2020-21	78.96 net jene (78.96	Development, maintenance of Green belt & related to STP project during the year.
13	2021-22 `	76.26	Development & maintenance of Green belt during the year.
		155.34	STP Installation
14	2022-23	74.65	Development & maintenance of Green belt during the year
		7.76	STP Operation and Maintenance cost
	Total	1171.38 Lakh	

PART-I

Any other particulars for improving the quality of the environment.

Total 1150 ha. Mangrove Plantation undertaken along the Gujarat Coast till date as furnished below:

S.No	Financial Year	Covered Area	Location	Consultation with Forest Department/ GEC
1	2009-10	50 ha.	NadaVillage, Jambusar, Bharuch	Gujarat Ecology Commission (GEC), Govt. of Gujarat
2	2010-11	100 ha.	AnkalvaVillage, Hansot, Bharuch	Gujarat Ecology Commission (GEC) , Govt. of Gujarat
3	2011-12	200 ha.	AnkalvaVillage, Hansot, Bharuch	Gujarat Ecology Commission (GEC) , Govt. of Gujarat
4	2012-13	200 ha.	AnkalvaVillage, Hansot, Bharuch	Gujarat Ecology Commission (GEC) , Govt. of Gujarat
		100 ha.	RoniyaBhatha, Nr. Nirma, Bhavanagar	Bhavnagar Forest Division, Govt. of Gujarat
5	2013-14	200 ha.	RoniyaBhatha, Nr.Lock Gate, Bhavanagar	Bhavnagar Forest Division, Govt. of Gujarat
6	2014-15	200 ha.	RoniyaBhatha, Nr.Lock Gate, Bhavanagar	Bhavnagar Forest Division, Govt. of Gujarat
7	2014-15	50 ha.	Kentiyajal, Hansot Bharuch	Bharuch Forest Sub-Division, Govt. of Gujarat
8	2016-17	50 ha.	Gadula Village, Talaja Taluka, Mahuva, Bhavnagar	Bhavnagar Forest Division, Govt. of Gujarat
	Total	1150 ha.	1	

S B Singh
ED (Plant Head)
Petronet LNG Limited,
Dahej Terminal-392130

(Signature of person carrying out an industry – operation or process)

Name:

Mr. S B Singh

Designation:

ED (Plant Head)

Address:

M/s Petronet LNG Limited

Plot.7/A, GIDC Industrial Estate

Dahej, Taluka Vagra Bharuch - 392130 Ph. 02641-670299/201



reliancegeneral.co.in © 022-4890 3009 (Paid) © 1800 3009 (Toll Free) © 74004 22200 (WhatsApp) ©

M/S PETRONET LNG LIMITED

1st Floor, world Trade Center Babar Road, Barakhambha Lane, New Delhi - 110001.

Contact No. - 011-23472543 Email debabrata.satpathy@petroneting.in

Subject: Public Liability Act Insurance Policy No.: 130132327120000005

Dear Sir,

Welcome to the Reliance General Insurance Family!

We are honored to have you as our valuable customer and are truly thankful that you have chosen Reliance General Insurance for your Insurance requirements.

We are pleased to inform you that you have been insured under Policy No. **130132327120000005**. Attached herewith your policy document, with all the details which have been prepared based on the details furnished to us. We request you to kindly go through the same.

Should you find any discrepancy in the document, kindly write to us immediately for necessary rectification. In the absence of any communication from your end, the contents and coverage of the policy shall stand accepted by you.

To enable us to serve you better, you are requested to mention your Policy Number in all your further Correspondences.

With Reliance General Insurance, you get nothing less than excellent and unparalleled services. Thanking you once again for choosing us. Look forward to a long lasting and delightful relationship.

For Reliance General Insurance Company Limited

Authorised Signatory



reliancegeneral.co.in	
022-4890 3009 (Paid)	
1800 3009 (Toll Free)	
74004 22200 (WhatsApp)	(

PUBLIC LIABILITY (ACT) INSURANCE POLICY

(Under Public Liability Insurance Act 1991)

POLICY SCHEDULE

1	Intermediary Details	Agent/Broker Name	Direct		
	,	Agent/Broker License Code	Direct		
		Agent/Broker Contact No	NA		
2	Proposal Details	Tax Invoice No. & Date:	P060623100291 & 08/06/2023		
		GSTIN/UIN of the Insured:	07AAACP8148D1ZI		
	Details of previous policy (if renewal)	Previous policy No	NA		
		Date of expiry	NA		
3	Policy Number	130132327120000005			
4	Territory & Jurisdiction	India Only			
5	Name of Insured	M/S PETRONET LNG LIMITED			
6	Communication address & Place of Supply	1st Floor, world Trade Center Babar Road, Barakhambha Lane, New Delhi - 110001.			
7	Risk Location	Dahej, state of Gujarat. Kochi, state Of Kerala.			
8	Business	LNG Receipt, Storage & Regasification			
		From: 02/06/2023 (00.01 hrs)	To: 01/06/2024 (23.59 hrs)		
9	Policy Period	Both days local standard Time at the address stated above			
10	Turnover for the Policy Period	INR 55,098 Crore			
11	Indemnity Limit	Any One Accident : INR 50,000,000			
		Any One Year : INR 150,000,000			
12	Deductible	Nil			
13	Conditions and Exclusion	 Radioactive Ingredients Exclusion Nuclear Energy Risk Exclusion 			
		 Arising out of wilful or intentional noncompliance of any Statutory provisions Exclusion. 			
		 In respect of fines, penalties, punitive and/or exemplary damages 			
		 In respect of damage to property owned, leased or hired or under hire purchase or on loan to the Insured or otherwise in the Insured Owner's control, care or custody. 			
		Ionising radiation or contamination by radioactivity from any nuclear fuel or from any nuclear waste from the combustion of nuclear fuel. The state of the			
		The radioactive, toxic, explosiv	he radioactive, toxic, explosive or other hazardous properties of		

Reliance General Insurance Company Limited. IRDAI Registration No. 103. An ISO 9001:2015 Certified Company
The Registered Office & Corporate Office/Policy Issuing Office: Reliance General Insurance Company Limited, 6th Floor, Oberoi Commerz,
International Business Park, Oberoi Garden City, Off Western Express Highway, Goregaon (East), Mumbai – 400 063. Corporate Identity
No.U66603MH2000PLC128300. UIN:IRDAN103CP0002V01200102. Trade Logo displayed above belongs to Anil Dhirubhai Ambani
Ventures Private Limited and used by Reliance General Insurance Company Limited under License. RGI/MCOM/CO/HIIP/POLICYSCHEDULE/Ver. 1.0/121219



		any explosive nuclear assembly or nuclear component thereof.		
		 Dry docks,wharves,offshore platforms and rigs, offshore oil and gas operations. 		
		Communicable Disease Exclusion Clause		
		 Pandemics/Epidemics as declared by the WHO and / or the Government India will be an exclusion 		
		 Excluding any claims as a result of stipulation/ violation under Disast Management Act and the Epidemics Diseases Act/ Epidemics Disease Amendment Act. 		
		Subject Otherwise To Terms And Conditions, Exclusion Of Public Liability (Act) Insurance Policy Wording		
14	Premium Details	Net Premium	INR	9,174/-
		Add:CGST (09%)	INR	825.50/-
		Add:SGST (09%)	INR	825.50/-
		Add :ERF Contribution	INR	9,174/-
		Total Premium	INR	19,999/-
15	Claims Notification address	Reliance General Insurance Co. Ltd. Claims Department - 2nd Floor, G Block, Reliance General Insurance Co., DAKC, Thane – Belapur Road, Near Koperkhairane Railway Station, Koperkhairne , Navi Mumbai, Maharashtra		
16	Address Of Servicing Office	Reliance General Insurance Company Limited 10-15, 14th Floor , Vijaya Building 17, Barakhamba Road , Connaught Place , New Delhi – 110001.		
17	Address Of Issuing Office	Reliance General Insurance Co. Ltd. Reliance Centre, 4 th Floor, South Wing, Near Prabhat Colony, Santacruz (East), Mumbai, Maharashtra – 400055.		

Note: In the event of dishonor of cheque, this Policy document automatically stands cancelled from inception, irrespective of whether a separate communication is sent or not and the Policy shall in such event be deemed to be void ab initio without any liability whatsoever accruing on the Insurer.

This document shall be treated as a Tax Invoice as per Rule 46 of the Central Goods and Services Tax Rules 2017"

GSTIN: 07AABCR6747B1ZI; SAC: 997139; Description of services: Other non-life insurance services (excluding reinsurance services)

As per the GST regulations, the amount of GST will not be refunded if the policy / endorsement is cancelled after 30th September of the next financial year

Consolidated Stamp duty Paid vide Letter of Authorization "NO.LOA/CSD/662/2023/(Validity Period Dt.27/03/2023 to Dt.01/12/2023)/1156 DT.27 MAR 2023" at General Stamp Office, Mumbai.

For any assistance on claims, please contact us on 022-48903009 (toll free) or email us at services.rgicl@rcap.co.in

In witness whereof this policy has been signed at on New Delhi on 08/06/2023

Reliance General Insurance Company Limited. IRDAI Registration No. 103. An ISO 9001:2015 Certified Company
The Registered Office & Corporate Office/Policy Issuing Office: Reliance General Insurance Company Limited, 6th Floor, Oberoi Commerz,
International Business Park, Oberoi Garden City, Off Western Express Highway, Goregaon (East), Mumbai – 400 063. Corporate Identity
No.U66603MH2000PLC128300. UIN:IRDAN103CP0002V01200102. Trade Logo displayed above belongs to Anil Dhirubhai Ambani
Ventures Private Limited and used by Reliance General Insurance Company Limited under License. RGI/MCOM/CO/HIIP/POLICYSCHEDULE/Ver. 1.0/121219

^{**} Not Applicable for the State of Jammu & Kashmir.



reliancegeneral.co.in		
022-4890 3009 (Paid)		
1800 3009 (Toll Free)		
74004 22200 (WhatsApp)	0	

For Reliance General Insurance Company Limited

Authorised Signatory

Fund Transfer - NEFT PFT060523101971 Date 01/06/2023 Amount 19999.00

Attached with this Policy schedule, are the Policy wording along with terms and condition, Endorsement, and Annexure. If you (Policyholder) have not received any of these, please E-mail/write to the company at rgicl.services@relianceada.com or contact us on 1800 3009 (toll free) within 15 days of receipt of this policy Schedule

This policy Schedule in original must be surrender to the company. In case of cancellation of the policy. In the event of any incorrect representation, the liability shall be upon the policy holder.

"The policy wording with detailed terms, conditions and exclusions are available on our website www.reliancegeneral.co.in"

(Policy wordings link: https://www.reliancegeneral.co.in/Insurance/About-Us/Downloads.aspx)



reliancegeneral.co.in	
022-4890 3009 (Paid)	
1800 3009 (Toll Free)	
74004 22200 (WhatsApp)	

PUBLIC LIABILITY (ACT) INSURANCE POLICY (Under Public Liability Insurance Act 1991)

1. OPERATIVE CLAUSE

Whereas the Insured Owner named in the Schedule hereto and carrying on business described in the said schedule has applied to **RELIANCE GENERAL INSURANCE COMPANY LIMITED** (hereinafter called the Company) for the indemnity hereinafter contained and has made a written proposal and declaration which shall be the basis of this contract and is deemed to be incorporated herein and has paid the premium and statutory contribution towards the Environment Relief Fund as per the provisions of the Public Liability Insurance Act and the rules framed thereunder.

NOW THIS POLICY WITNESSETH that subject to the terms, exceptions and conditions contained herein or endorsed hereon, the company will indemnify the insured owner against the statutory liability arising out of accidents occurring during the currency of the Policy due to handling hazardous substances as provided for in the said Act and the Rules framed thereunder.

2. **DEFINITIONS**:

- a) "ACT" unless otherwise specifically mentioned shall mean the Public Liability Insurance Act, 1991 as amended from time to time.
- b) **"ACCIDENT"** means an accident involving a fortuitous, sudden or unintentional occurrence while handling any hazardous substance resulting in continuous, intermittent or repeated exposure to death of or injury to any person or damage to any property but does not include an accident by reason only of war or radioactivity.
- c) **"HANDLING"** in relation to any hazardous substance means the manufacture, processing, treatment, package, storage, transportation by vehicle, use, collection, destruction, conversion, offering for sale, transfer or the like of such hazardous substance.
- d) **"HAZARDOUS SUBSTANCE"** means any substance or preparation which is defined as hazardous substance under the Environment (Protection) Act 1986, and exceeding such quantity as may be specified, by notification, by the Central Government:
- e) **"OWNER"** means a person who owns, or has control over handling any hazardous substance at the time of accident and includes :
 - i) in the case of a firm, any of its partners;
 - ii) in the case of an association, any of its members, and
 - iii) in the case of a company, any of its directors, managers, secretaries or other officers who is directly in charge of and is responsible to the company for the conduct of the business of the company

f) "TURNOVER" shall mean

i) Manufacturing units – Entire Annual Gross Sales Turnover including all levies and taxes of manufacturing units handling hazardous substances as defined in the PLI Act 1991. For the purpose of this insurance, the term "Units" shall mean all operations being carried out in the manufacturing complex in one location.



reliancegeneral.co.in	R
022-4890 3009 (Paid)	\sim
1800 3009 (Toll Free)	
74004 22200 (WhatsApp)	(

- ii) Godowns/warehouse owners - Total Annual rental receipts of premises handling hazardous substances as defined in the PLI Act 1991
- iii) Transport Operators Total Annual freight receipts
- iv) Others Total Annual gross receipts

3. EXCLUSIONS:

This Policy does not cover liability:

- 1. Arising out of wilful or intentional non-compliance of any statutory provisions
- 2. In respect of fines, penalties, punitive and/or exemplary damages
- 3. Arising under any other legislation except in so far as provided for in Section 8, Sub-section (1) & (2) of the Act.
- 4. In respect of damage to property owned, leased or hired or under hire purchase or on loan to the Insured or otherwise in the Insured Owner's control, care or custody.
- 5. Directly or indirectly occasioned by happening through or in consequence of war, invasion, act of foreign enemy, hostilities (whether war be declared or not), civil war, rebellion, revolution, insurrection or military or usurped power.
- 6. Directly or indirectly caused by or contributed to by
 - ionising radiation or contamination by radioactivity from any nuclear fuel or from any nuclear waste from the combustion of nuclear fuel.
 - b) The radioactive, toxic, explosive or other hazardous properties of any explosive nuclear assembly or nuclear component thereof.

4. CONDITIONS:

- The Insured Owner shall give written notice to the Company as soon as reasonably practicable of any claim made against the Insured Owner or of any specific event or circumstance that may give rise to a claim. The Insured Owner shall immediately give to the Company copies of notice of applications forwarded by the Collector and all such additional information and or assistance that the company may require.
- 2. No admission, offer, promise or payment shall be made or given by or on behalf of the Insured owner under this policy without the written consent of the Company.
- 3. The Company shall not be liable for any claim for relief made after five years from the date of occurrence of the accident.
- 4. The Insured Owner shall keep record of annual turnover, and at the time of renewal of insurance declare such turnover and all other details as may be required by the Company. The Company shall at all reasonable times have full rights to call for and examine such records.
- 5. If at the time of happening of any accident resulting in a claim under this policy there be any other insurance covering the same liability, then the Company shall not be liable to pay or contribute more than its rateable proportion of such liability.





- 6. This Policy may be cancelled by the Insured Owner by giving 30 days notice in writing to the company in which event the Company will retain premium at short period scale subject to there not having occurred an accident during the policy period which may give rise to a claim (s), failing which no refund of premium shall be allowable.
- 7. This Policy may also be cancelled by the Insurer by giving 30 days notice in writing to the Insured Owner in which event the Company shall be liable to repay on demand a rateable proportion of the premium for the unexpired term from the date of cancellation.
- 8. If the Company shall disclaim liability to the Insured Owner for any claim hereunder and such claim shall not within 12 calendar months from the date of such disclaimer have been made the subject matter of a suit in a competent court of law, then the claim for all practical purposes shall be deemed to have been abandoned and shall not thereafter be recoverable hereunder or be made the subject matter of any suit.
- 9. The Company shall not be liable to make any payment in respect of any claim if such claim shall be in any manner fraudulent or supported by any person on behalf of the Insured Owner and/or if the insurance has been continued in consequence of any material mis-statement or non-disclosure of any material information by or on behalf of the Insured Owner. In such a case if the Company pays any amount to the claimant due to any statutory provision such amount shall be recoverable from the Insured Owner.
- 10. The Policy and the Schedule shall be read together as one contract and any word or expression to which a specific meaning has been assigned in the Act and the Rules framed thereunder or this Policy shall bear such specific meaning.
- 11. Any dispute regarding interpretation of the terms, conditions and exceptions of this Policy shall be determined in accordance with the law and practice of "court of competent Jurisdiction within India".

Attached to and forming part of Policy No: 130132327120000005

Grievance

If the Policyholder has a grievance that the Policyholder wishes the Company to redress, the Policyholder may contact the Company with the details of his grievance through:

Website : https://reliancegeneral.co.in e-mail : rgicl.services@relianceada.com

Telephone : 1800-3009

Post/Courier: Any branch office, the correspondence address, during normal business hours

Write to us at: Reliance General Insurance,

(Correspondence Only) Correspondence Unit, 301-302, Corporate House RNT Marg, Opp.

Jhabua Tower, Indore, Madhya Pradesh, India – 452001

For further details on Grievance redressal procedure please refer: https://reliancegeneral.co.in/Insurance/About-Us/Grievance-Redressal.aspx

If the Policyholder is not satisfied with the Company's redressal of the Policyholder's grievance through one of the above methods, the Policyholder may approach the nearest Insurance Ombudsman for resolution of the grievance. The contact details of Ombudsman offices are mentioned below:



reliancegeneral.co.in © 022-4890 3009 (Paid) © 1800 3009 (Toll Free) © 74004 22200 (WhatsApp) ©

Attached to and forming part of Policy No: 130132327120000005

Communicable Disease Exclusion Clause

- 1. Notwithstanding any provision, clause or term of this Insurance Contract to the contrary, this Insurance Contract excludes any loss, cost, damage, liability, claim, fines, penalty or expense or any other amount of whatsoever nature, whether directly or indirectly and/or in whole or in part, related to, caused by, contributed to by, resulting from, as a result of, as a consequence of, attributable to, arising out of, arising under, in connection with, or in any way involving (this includes all other terms commonly used and/or understood to reflect or describe nexus and/or connection from one thing to another whether direct or indirect):
- 1.1 a Communicable Disease and/or the fear or threat (whether actual or perceived) of a Communicable Disease and/or the actual or alleged transmission of a Communicable Disease regardless of any other cause or event contributing and/ or occurring concurrently or in any sequence thereto, and
- 1.2 a pandemic or epidemic, as declared by the World Health Organisation or any governmental authority.
- 2. As used herein, Communicable Disease means: any infectious, contagious or communicable substance or agent and/or any infectious, contagious or communicable disease which can be caused and/or transmitted by means of substance or agent where:
- 2.1 the disease includes, but is not limited an illness, sickness, condition or an interruption or disorder of body functions, systems or organs, and
- 2.2 the substance or agent includes, but is not limited to, a virus, bacterium, parasite, other organism or other micro-organism (whether asymptomatic or not); including any variation or mutation thereof, whether deemed living or not, and
- 2.3 the method of transmission, whether direct or indirect, includes but not limited to, airborne transmission, bodily fluid transmission, transmission through contact with human fluids, waste or the like, transmission from or to any surface or object, solid, liquid or gas or between organisms including between humans, animals, or from any animal to any human or from any human to any animal, and
- 2.4 the disease, substance or agent is such:
- 2.4.1 that causes or threatens damage or can cause or threaten damage to human health or human welfare, or
- 2.4.2 that causes or threatens damage to or can cause or threaten damage to, deterioration to, contamination of, loss of value of, loss of marketability of or loss of use or usefulness of, tangible or intangible property.

For avoidance of doubt, Communicable Disease includes but is not limited to Coronavirus Disease 2019 (Covid -19) and any variation or mutation thereof.

- 3. For further avoidance of doubt, any contingent or other business interruption loss, cost, damage, loss of income, loss of use, increased cost of working and/or extra expense arising out of or attributable to:
- 3.1 any partial or complete closure of and/or slowdown in, including but not limited to any closure by or under the advisories of public, military, government or civil authorities, or any denial of access to Insured premises, or customer and or supplier premises (including service / utility providers), or
- 3.2 change in consumer behaviour, or
- 3.3 an absence of infected employees or employees suspected of being infected shall not be covered by this Insurance Contract
- 4. For still further avoidance of doubt, loss, cost, damage, liability, claim, fines, penalty or expense or any other amount excluded hereby, includes but is not limited to any cost to identify, clean-up, detoxify, disinfect, decontaminate, mitigate, remove, evacuate, repair, replace, monitor, sanitize or test: (1) for a Communicable Disease or (2) any tangible or intangible property covered by this Insurance Contract that is affected by such Communicable Disease.



reliancegeneral.co.in	
022-4890 3009 (Paid)	•
1800 3009 (Toll Free)	
74004 22200 (WhatsApp)	O

- **5.** It is clarified that (1) no other prior, concurrent or subsequent provision, clause, term or exception of this Insurance Contract (including (but not limited to) any prior, concurrent or subsequent endorsement and/or any provision, clause, term, buy back or exception that operates, or is intended to operate, to extend the coverage of, or protections provided by, this Insurance Contract by whatever name called like any coverage extension, additional coverage, global extension, exception to any exclusion); (2) any change in the law, clause or similar provision; (3) any follow the fortunes clause or similar provision; and/or (4) no change in the law or any regulation (to the extent permitted by applicable law), shall operate to provide any Insurance, coverage or protection under this Insurance Contrac that would otherwise be excluded through the exclusion set forth in this Endorsement Clause.
- **6**. If the insurer alleges that by reason of this Endorsement clause any amount is not covered by this Insurance Contract the burden of proving the contrary shall rest in the Insured.

All other terms and conditions remain unchanged.

Attached to and forming part of Policy No: 130132327120000005

Pandemic /Epidemic Specific Exclusion Clause

Notwithstanding any provision, clause or term of this Insurance Contract, this Insurance Contract excludes any first party and/or third party actual or alleged loss, injury, sickness, disease, death, medical payment, defence cost, cost, damage, liability, claim, fines, penalty, compensation, expenses or any amount of whatsoever nature, whether directly or indirectly and/or in whole or in part, arising out of (this includes all other terms commonly used and/or understood to reflect or describe, direct or indirect nexus and/or connection between one thing and another), intentional or unintentional violation of

- a. The provisions of Disaster Management Act, 2005 as amended from time to time
- b. The provisions of The Epidemic Diseases Act 1897 as amended from time to time
- c. The provisions of any act dealing with public health and/or public safety
- d. The rules, regulations, orders, guidelines, policies, notification etc issued from time to time under any of the above acts.

All other terms and conditions remain unchanged.

Attached to and forming part of Policy No: 130132327120000005

SPECIFIC MATTER EXCLUSION

"Excluding any claims as a result of stipulation/ violation under Disaster Management Act and the Epidemics Diseases Act/ Epidemics Diseases Amendment Act"

Attached to and forming part of Policy No: 130132327120000005

SPECIFIC MATTER ENDORSEMENT - I

By way of endorsement to the Policy, Insurer and Policy holder hereby agree as follows

- > Radioactive Ingredients Exclusion
- Nuclear Energy Risk Exclusion
- Arising out of wilful or intentional noncompliance of any Statutory provisions Exclusion
- In respect of fines, penalties, punitive and/or exemplary damages
- In respect of damage to property owned, leased or hired or under hire purchase or on loan to the Insured or otherwise in the Insured Owner's control, care or custody.

Reliance General Insurance Company Limited. IRDAI Registration No. 103. An ISO 9001:2015 Certified Company
The Registered Office & Corporate Office/Policy Issuing Office: Reliance General Insurance Company Limited, 6th Floor, Oberoi Commerz,
International Business Park, Oberoi Garden City, Off Western Express Highway, Goregaon (East), Mumbai – 400 063. Corporate Identity
No.U66603MH2000PLC128300. UIN:IRDAN103CP0002V01200102. Trade Logo displayed above belongs to Anil Dhirubhai Ambani
Ventures Private Limited and used by Reliance General Insurance Company Limited under License. RGI/MCOM/CO/HIIP/POLICYSCHEDULE/Ver. 1.0/121219



reliancegeneral.co.in	
022-4890 3009 (Paid)	\sim
1800 3009 (Toll Free)	
74004 22200 (WhatsApp)	(

- Ionising radiation or contamination by radioactivity from any nuclear fuel or from any nuclear waste from the combustion of nuclear fuel.
- > The radioactive, toxic, explosive or other hazardous properties of any explosive nuclear assembly or nuclear component thereof.
- Dry docks, wharves, offshore platforms and rigs, offshore oil and gas operations.

All other terms and conditions remain unchanged.

Attached to and forming part of Policy No: 130132327120000005

Address & Contact Details of Ombudsmen Centres

Office of The Governing Body of Insurance Council
(Monitoring Body for Offices of Insurance Ombudsman)

3rd Floor, Jeevan Seva Annexe, Santacruz(West), Mumbai – 400054. Tel no: 26106671/6889.

Email id: inscoun@gbic.co.in website: www.gbic.co.in

If you have a grievance, approach the grievance cell of Insurance Company first.

If complaint is not resolved/ not satisfied/not responded for 30 days then You can approach The Office of the Insurance Ombudsman(Bimalokpal) Please visit our website for details to lodge complaint with Ombudsman.

Office of the Insurance Ombudsman, 2/2 A, Universal Insurance Bldg.,Asaf Ali Road, NEW DELHI-110 002.

Tel.:- 011-23234057/23232037 Fax: 011-23230858 Email: bimalokpal.delhi@gbic.co.in

Annexure IX Upload of Half Yearly Returns on Company Website





The Company had set up South East Asia's first LNG Receiving and Regasification Terminal with an original nameplate capacity of 5 MMTPA at Dahej. Gujarat. The infrastructure was developed in the shortest possible time and at a benchmark cost. The capacity of the terminal has been expanded in phases which is currently 17.5 MMTPA and the same is under expansion to 22.5 MMTPA in two phases. The terminal has 6 LNG storage tanks and other vaporization facilities. The terminal is meeting around 40% of the total gas demand of the country.

The terminal has two LNG Jetties at Dahej. While the first jetty can handle berthing of up to Q-Flex vessels, the second jetty can handle berthing of up to Q-Max vessels.

Dahej terminal is the largest single location LNG storage and regasification terminal in the country and has recently achieved the milestone of handling 3000th LNG cargo on 7th July 2022. The terminal is also offering tolling services to Offtakers & Bulk customers. To cater the small customers who are not having gas pipeline connectivity, Dahej is supplying LNG to such customers which is transported through cryogenic trucks.



PLL Dahej is first terminal to start loading of LNG in trucks for supply of LNG to the areas where pipelines have not reached and today has 04 truck loading bays and hub for development of Small Scale LNG business. It has handeled 4040 LNG cryogenic trucks fillings in FY 2021-22




- Environment statement (Form-V) for the FY 2022-23
- Environment statement (Form-V) for the FY 2021-22
- Annual Report (Form IV) as per Bio Medical Waste Management Rules 2016 for CY 2022
- Annual Report (Form IV) as per Bio Medical Waste Management Rules 2016 for CY 2021
- Annual Report (Form IV) as per Bio Medical Waste Management Rules 2016
- Environmental Statement (Form V) for the FY 2020-21
- Environmental and CRZ clearance for Installation of Terminal facilities to handle 10 MMTPA of additional LNG at PLL, Dahej
- Environmental Statement (Form V) for the FY 2018-19

MoEF & CRZ Compliance Report	
Description	Status Report
Half yearly MoEF & CRZ compliance report for Project	30.06.2023
Half yearly MoEF & CRZ compliance report for Standby Jetty	30.06.2023
Half yearly MoEF & CRZ compliance report for Phase III	30.06.2023
Half yearly MoEF & CRZ compliance report for Phase II	30.06.2023
Half yearly MoEF & CRZ compliance report for Phase I	30.08.2023

Mangroves planted in 50 ha. area at NADA Coast during 2009-10





Mangroves planted in 100 ha. area at Ankalva Coast during 2010-11






Mangroves planted in 200 ha. area at Ankalva Coast during 2011-12





Mangroves planted in 200 ha. area at Ankalva Coast during 2012-13





Mangroves planted in 100 ha. area at Bhavnagar Coast during 2012-13





Mangroves planted in 200 ha. area at Bhavnagar Coast during 2013-14





Mangroves planted in 200 ha. area at Bhavnagar Coast during 2014-15





Mangroves planted in 50 ha. area at at Kentiyajal Coast during 2014-15





Mangroves planted in 50 ha. area at Gadhula, Talaja Coast during 2016-17






MARINE ECOLOGICAL MONITORING REPORT

FOR

M/s.PETRONET LNG LIMITED., DAHEJ

JUNE 2023







Prepared by: M/s UniStar Environment and Research Labs Pvt. Ltd.

PREFACE

The Company had set up South East Asia's first LNG Receiving and Regasification Terminal with an original nameplate capacity of 5 MMTPA at Dahej, Gujarat. The infrastructure was developed in the shortest possible time and at a benchmark cost. The capacity of the terminal has been expanded in phases which is currently 17.5 MMTPA and the same is under expansion to 22.5 MMTPA in two phases. The terminal has 6 LNG storage tanks and other vaporization facilities. The terminal is meeting around 40% of the total gas demand of the country.

The terminal has two LNG Jetties at Dahej. While the first jetty can handle berthing of up to Q-Flex vessels, the second jetty can handle berthing of up to Q-Max vessels.

Dahej terminal is the largest single location LNG storage and regasification terminal in the country and has recently achieved the milestone of handling 3000th LNG cargo on 7th July 2022. The terminal is also offering tolling services to Off takers & Bulk customers. To cater the small customers who are not having gas pipeline connectivity, Dahej is supplying LNG to such customers which is transported through cryogenic trucks.

PLL Dahej is first terminal to start loading of LNG in trucks for supply of LNG to the areas where pipelines have not reached and today has 04 truck loading bays and hub for development of Small-Scale LNG business. PPL has entrusted the work of carrying out Marine Ecological Monitoring to M/s.UniStar Environment and Research Labs Pvt. Ltd.

These Marine Ecological Monitoring reports provide a data obtained from monitoring and analysis activities undertaken on dated 09.06.2023. (June 2023)

Date: 06/07/2023

M/s.UniStar Environment and Research Labs Pvt. Ltd.

White house, Char Rasta, Vapi-396 191

Approved by

Manager - Operations

(Jaivik Tandel)





Prepared by: M/s UniStar Environment and Research Labs Pvt. Ltd.

TABLE OF CONTENTS

NO.	Contents	Page No.
Introd	luction to Project	4
1.1	Background	4
1.2	Objectives	4
1.3	Scope of Work	4
1.4	Sampling Strategy	5
1.5	Team Members	7
Water	· Quality	8
2.1	Marine Water quality	8
2.2	Physico-chemical Water analysis result	9
Biolog	cical Characteristics (Biodiversity Studies)	11
3.1	Planktonic forms	11
3.2	Zooplankton Diversity	13
3.3	Macro-Benthic Fauna	17
3.4	Benthic Diversity	18
3.5	Avifaunal Diversity	22
3.6	Mangroves	23
3.7	Phytoplankton Diversity	24
3.8	Phytoplankton Pigments (Chlorophyll A and Pheophytin)	31
3.9	Chlorophyll A and Pheophytin Concentrations	32
4.0	Conclusion	34
Map/	Photos / Images/Graph	
1	Sampling locations of Subtidal and intertidal Zone at M/s. PLL., Dahej Terminals	6
2	Zooplankton population (nos./100 m³) recorded in the sub-tidal waters.	15
3	Zooplankton population (nos./100 m³) recorded in the inter-tidal waters.	15
4	Dominant groups of Zooplankton reported from study area.	16
5	Microphotographs of zooplanktons reported in the coastal waters.	16
6	Subtidal macrobenthos abundance (nos./m²) during high tide and low tide.	19
7	Inter-tidal macro benthos abundance (nos./m²) at different sampling stations.	21
8	Percent composition of Subtidal benthic taxa from the marine waters	21
9	Microphotographs of microbenthic organisms observed in the sediment samples collected in the vicinity.	21





Prepared by: M/s UniStar Environment and Research Labs Pvt. Ltd.

NO.	Contents	Page No.			
10	High Tidal Level (HTL) phytoplankton abundance (no. x10²/ L)	26			
11	Low Tidal Level (LTL) phytoplankton abundance (no. x10²/ L)	28			
12	Inter-tidal phytoplankton abundance (no. x10²/ L) at different sampling stations.	30			
13	Microphotographs of phytoplankton reported in the coastal waters.	30			
14	Different Types of Sampling Photographs	36			
Table	s				
1	Co-ordinates of subtidal and intertidal sampling stations	5			
2	Methodology of Physico chemical Water Analysis	8			
3	Physico-Chemical Water Analysis Results	9-10			
4	Test methods for phytoplankton, Zooplankton, Chlorophyll a and Pheophytin, Macro benthos analysis	12			
5	Population (nos./100 m³) and biomass (ml/100 m³) of various zooplankton groups in the sub-tidal area	14			
6	Population (nos./100 m³) and biomass (ml/100 m³) of various zooplankton groups in the inter-tidal area	14			
7	Faunal composition, density (nos./m²) and biomass (g/m²) of the macro benthos community in the sub-tidal region				
8	Faunal composition, density (nos./m²) and biomass (g/m²) of the macrobenthos community in the inter-tidal region	20			
9	List of bird species observed in the study area.	22			
10	Phytoplankton abundance (cells×10 ² /L) at different sampling stations during High Tide Level (HTL) in the coastal waters	25			
11	Phytoplankton abundance (cells×10²/L) at different sampling stations during Low Tide Level (LTL) in the coastal waters	27			
12	Phytoplankton abundance (cells×10 ² /L) at different sampling stations during Intertidal zone	29			
13	Chlorophyll a, Pheophytin concentrations in the surface marine water at High Tide level (HTL) and Inert-tidal zone (IT)	32			
14	Chlorophyll a, Pheophytin concentrations in the middle marine water at High Tide level (HTL)	32			
15	Chlorophyll a, Pheophytin concentrations in the bottom marine water at High Tide level (HTL)	33			
16	Chlorophyll a, Pheophytin concentrations in the surface marine water at Low Tide level (LTL)	33			
17	Chlorophyll a, Pheophytin concentrations in the middle marine water at Low Tide level (LTL)	33			
18	Chlorophyll a, Pheophytin concentrations in the bottom marine water at Low Tide level (LTL)	33			





Prepared by: M/s UniStar Environment and Research Labs Pvt. Ltd.

* INTRODUCTION

1.1 Background:

The Marine Ecological Monitoring involves Physico-chemical and biological analysis of Marine water. Marine water quality of Sub-tidal and Intertidal regions, Flora and Fauna analysis in marine water area and Benthos in inter-tidal and sub-tidal analysis for the Petronet LNG Ltd. (Dahej LNG Terminal). Water sample are collected from different location (station) and Benthos sample are collected from High water and low water transect area. Samples are brought to the laboratory by field sampling team and the analysis was carried out in our laboratory and the results are presented in this report.

1.2 Objectives:

The primary objectives of this study are,

- a) To evaluate the physico-chemical parameters of seawater for better understanding of water quality in study region.
- b) To assess the marine biological status of the study region with quantitative and qualitative data of marine organisms (phytoplankton, zooplankton, and macrobenthos).
- c) To recommend adequate marine environmental management measures.

1.3 Scope of work

Sample collection on spatial basis for the Petronet LNG Ltd. (Dahej LNG Terminal) to evaluate the following parameters:

a) Mrine Biological Water quality sample analysis from subtidal region

Water quality will be assessed for Temperature, pH, Turbidity, Total suspended solids, salinity, Oil & grease, Dissolved Oxygen (DO), Biochemical Oxygen Demand (BOD), Calcium Carbonate, Alkanity, Petroleum Hydrocarbons (PHc), Total Phosphate, Nitrate, Ammonical nitrogen, Total nitrogen and Total coliform.

- b) Biological Analysis of collected sample with respect to phytoplankton, zooplankton, Chlorophyll from subtidal region
- c)Sampling of benthic communities from subtidal region between Low tide and high tide
- d)Intertidal flora/fauna Qualitative and quantitative estimations: phytoplankton, pollutation and generic diversity, primaery productivity, zooplankton standing stock, miceobenthic standing stock subtidal region, sea grass, algae, sea weeds, crustaceans, fishes mangroves and migratory birds etc.





Prepared by: M/s UniStar Environment and Research Labs Pvt. Ltd.

1.4 Sampling strategy

To evaluate the influence of activity at the Petronet LNG Ltd. (Dahej LNG Terminal), sedimentary parameters and marine biota present sampling was carried out on dated.09.06.2023

Table 1: Co-ordinates of subtidal and intertidal sampling stations

S	tations		Co-ordinates		
	ST-1	HTL	21°40.880'N	72°29.807'E	
	81.1	LTL	21°40.887'N	72°29.948'E	
	ST-2	HTL	21°39.867'N	72°29.799'E	
	51 2	LTL	21°39.880'N	72°29.790'E	
Sub-tidal (ST)	ST-3	HTL	21°39.100'N	72°29.800'E	
	81-9	LTL	21°39.055'N	72°29.801'E	
	ST-4	HTL	21°38.130'N	72°30.432'E	
	D1 4	LTL	21°38.020'N	72°30.587'E	
	IT.	·01	21°40.572'N	72°30.921'E	
Intentidal (IT)	IT-02		21°40.559'N	72°30.586'E	
intertidal (11)	tertidal (IT)		21°40.128'N	72°30.950'E	
	IT	·04	21°39.896'N	72°30.629'E	

a) Sampling frequency:

All Sampling subtidal stations were monitored during flood to ebb. Water samples were collected in Triplicate (surface, Middle and bottom) for assessing water quality and marine biological characteristics. Intertidal sampling was completed during low tide, for assessed Macro benthic fauna samples were collect in duplicate from each transects.





Prepared by: M/s UniStar Environment and Research Labs Pvt. Ltd.

Figure 1. Sampling locations of Subtidal and intertidal at M/s.Petronet LNG Limited., Dahej Terminals



b) Sampling methodology:

- ➤ <u>Water quality</u>: Surface water samples were collected using the clean polyethylene bucket. Niskin water sampler (5-liter capacity) with a mechanism for closing at a desired depth using messenger was used for collecting sub-surface (bottom) water samples (~1m above the sea floor).
- ➤ <u>Sediment sampling</u>: For estimation of sedimentary parameters samples were collected from subtidal stations using Van-Veen type grab (area of 0.1 m²), while intertidal samples were collected using metal quadrant (0.25 m² area).
- ➤ <u>Biological characteristics</u>: Samples for chlorophyll and phytoplanktons were collected using clean plastic bucket and Niskin water samples. The samples for chlorophyll were immediately preserved with ice and kept in ice box till further analysis whereas the phytoplankton samples were fixed with Lugol's iodine and few drops of 3% buffered formaldehyde solutions, while for zooplankton oblique hauls were made at water surface using Heron Tranter net (mesh size 0.33 mm, mouth area 0.25 m²) attached with calibrated flow meter (General Oceanic). The samples were preserved in 5% buffered formaldehyde solutions. Samples for macrobenthos were collected using Van-Veen type of grab covering an area of 0.1 m² and sieving through 500 um mesh size. The samples were preserved with 5% formaldehyde Rose Bengal solutions.





Prepared by: M/s UniStar Environment and Research Labs Pvt. Ltd.

1.5 Team Members

This Marine Ecological Monitoring work presented in this report is done by M/s. UniStar Environment and Research Labs Pvt. Ltd. With active co-operation from M/s. Petronet LNG Ltd. for this Marine Ecological Sampling and Analysis UERL team members as follows.

> Sampling team members:

- 1. Dr. Sushant Vilas Sanaye (Marine Scientist)
- 2. Mr. Jaivik S. Tandel (Manager-Operations)
- 3. Mr. Bhavin Patel (Environmental Engineer)
- 4. Mr. Pravin Singh (Environmental Engineer)
- 5. Mr. Vijay Thanki (Environment Chemist)

> Laboratory members

- 1. Dr. Ashwini Pawar-Sanaye, (Marine Scientist)
- 2. Dr. Sushant Vilas Sanaye (Marine Scientist)
- 3. Ms. Shweta A. Rana (Sr. Microbiologist)
- 4. Mr. Nilesh Patel (Sr. Chemist)





Prepared by: M/s UniStar Environment and Research Labs Pvt. Ltd.

❖ WATER QUALITY

2.1 Marine Water quality:

Seawater samples have been collected during June 2023.

2.2 Physico chemical Water analysis result:

All the water sampled, which is collected by sampling team is brought to the lab for Physico chemical analysis. The marine water quality at different collected stations are measured during this investigation is presented in Table No.2.1 and its method of analysis is present in Table No.2.0

Table: 2.0 Methodology of Physico chemical Water Analysis

Sr.No.	Parameters	Test Method
1	pH @ 25 °C	IS 3025 (Part 11)1983
2	Temperature (°C)	IS 3025 (Part 9)1984
3	Turbidity	IS 3025 (Part 10)1984
4	Total Suspended Solids	APHA 23 rd Ed.,2017,2540 ⁻ D
	CHEMICAL Q	UALITY
1	Biochemical Oxygen Demand (BOD)	IS 3025 (Part 44)1993
2	Oil & Grease	IS 3025 (Part 39) 2021
3	Ammonical Nitrogen	APHA 23 rd Ed.,2017,4500- NH3 B
4	Salinity	By Calculation
5	Dissolved Oxygen	APHA 23 rd Ed.,2017,4500-O, B
6	Total Alkalinity as CaCO ₃	IS 3025 (Part 23)1986
7	Phosphate	APHA 23 rd Ed.,2017,4500-P, D
8	Nitrate	APHA 23 rd Ed.,2017,4500 NO3-B
9	Calcium Carbonate	APHA 23 rd Ed.,2017,3500 Ca. B
10	Petroleum Hydrocarbon (PHc)	GC Method
	MICROBIOLOGY	Y QUALITY
1	Total Coliform	APHA 23 rd Ed.2017,9222-B





Prepared by: M/s UniStar Environment and Research Labs Pvt. Ltd.

Table: 2.1 Physico chemical Water Analysis Result

G N	C. N. D. T. T.			Station 1			Station 2	
Sr.No.	Sr.No. Parameters	Unit	Surface	Middle	Bottom	Surface	Middle	Bottom
			PHY	SICAL QUA	LITY			
1.	рН @ 25 °C		8.01	7.82	7.81	7.90	7.97	8.04
2.	Temperature	(0C)	29	29	28	29	30	29
3.	Turbidity	NTU	50	10	50	50	10	10
4.	Total Suspended Solids	(mg/l)	784	624	521	740	724	536
			CHE	MICAL QUA	LITY			
1.	Biochemical Oxygen Demand	mg/L	4.4	4.8	3.8	4.1	3.6	3.4
2.	Oil & Grease	mg/L	BDL (MDL:5.0)	BDL (MDL:5.0)	BDL (MDL:5.0)	BDL (MDL:5.0)	BDL (MDL:5.0)	BDL (MDL:5.0)
3.	Ammonical Nitrogen	mg/L	1.02	1.1	1.08	1.17	1.13	1.31
4.	Salinity	ppt	31.0	30.6	29.8	30.2	29.8	29.8
5.	Dissolved Oxygen	mg/L	5.8	5.9	5.4	5.7	5.8	5.9
6.	Total Alkalinity as CaCO ₃	mg/L	131.3	126.3	131.3	136.4	136.4	141.4
7.	Phosphate	mg/L	0.19	0.28	0.18	0.19	0.24	0.36
8	Nitrate	mg/L	1.0	1.0	0.9	1.0	1.0	0.7
9	Calcium Carbonate	mg/L	989.4	999.6	969	918	989.4	958.8
10	Petroleum Hydrocarbon (PHc)	ppb	N.D.	N.D.	N.D.	N.D.	N.D.	N.D.
	MICROBIOLOGY QUALITY							
1.	Total Coliform	CFU/ 100ml	46	20	Absent	44	18	Absent

Note: MDL = Minimum Detection Limit (MDL: 0.01) and N.D. = Not detectable





Prepared by: M/s UniStar Environment and Research Labs Pvt. Ltd.

Table: 2.2 Physico chemical Water Analysis Result

G N	C. M. D. T. T.		Parameters Unit Station 3			Station 4		
Sr.No.	Sr.No. Parameters	Unit	Surface	Middle	Bottom	Surface	Middle	Bottom
			PHY	SICAL QUA	LITY			
1.	рН @ 25 °C		7.90	8.00	7.87	7.87	7.78	7.82
2.	Temperature	(0C)	29	28	28	29	29	28
3.	Turbidity	NTU	50	50	10	50	50	50
4.	Total Suspended Solids	(mg/l)	902	836	632	840	864	538.6
			CHE	MICAL QUA	LITY			
1.	Biochemical Oxygen Demand	mg/L	4.6	2.2	4.8	4.1	3.8	3.5
2.	Oil & Grease	mg/L	BDL (MDL:5.0)	BDL (MDL:5.0)	BDL (MDL:5.0)	BDL (MDL:5.0)	BDL (MDL:5.0)	BDL (MDL:5.0)
3.	Ammonical Nitrogen	mg/L	1.24	0.82	1.66	1.26	1.17	1.29
4.	Salinity	ppt	30.6	31.0	29.4	31.0	31.5	30.6
5.	Dissolved Oxygen	mg/L	5.9	6.0	5.9	6.0	5.7	6.0
6.	Total Alkalinity as CaCO ₃	mg/L	141.4	131.3	136.4	131.3	126.3	131.3
7.	Phosphate	mg/L	0.21	0.30	0.35	0.25	0.34	0.48
8	Nitrate	mg/L	0.9	0.7	0.8	1.2	0.6	0.8
9	Calcium Carbonate	mg/L	958.8	938.4	989.4	999.6	948.6	979.2
10	Petroleum Hydrocarbon (PHc)	ppb	N.D.	N.D.	N.D.	N.D.	N.D.	N.D.
	MICROBIOLOGY QUALITY							
1.	Total Coliform	CFU/ 100ml	56	36	Absent	41	24	Absent

Note: MDL = Minimum Detection Limit (MDL: 0.01) and N.D. = Not detectable





Prepared by: M/s UniStar Environment and Research Labs Pvt. Ltd.

❖ BIOLOGICAL CHARACTERISTICS (BIODIVERSITY STUDIES):

Marine ecosystems are subject to a multitude of direct human pressures, such as overexploitation, eutrophication, pollution, and species introductions. These stressors can have synergistic effects on marine ecosystems, altering its functioning. Anthropogenic involvements constantly compromise the health of the marine ecosystem by disturbing the ecological balance. Hence the assessment of the biotic components along with abiotic factors is an integral part of environmental assessment and monitoring study. During the present investigation at Petronet LNG, Dahej, the abundance and distribution of marine organisms (Plankton and benthos) were studied as part of routine environmental monitoring.

3.1 Planktonic Forms:

The name plankton is derived from the Greek word "planktons", meaning "wanderer" or "drifter". While some forms of plankton are capable of independent movement and can swim up to several hundred meters in a single day, their position is primarily determined by currents in the body of water they inhabit. As per definition, organisms classified as "plankton" are unable to resist ocean currents. Plankton is primarily divided into two broad functional groups i.e., Phytoplankton and Zooplankton.

3.1.1 Phytoplankton

Phytoplankton are microscopic, single-celled photosynthetic organisms that live suspended in all water niches, including oceans, freshwater, and marine niche. Like the terrestrial ecosystem where plants are an integral part of the ecosystem, phytoplankton play key role in the biogeochemistry of the oceans. As they are dependent on sunlight for energy, they mostly inhabit the euphotic zone. Therefore, they are responsible for production of half of the atmosphere's oxygen and more than half of the primary production in the oceans. There are many species of phytoplankton, each of which has a characteristic shape, size, and function. Marine species of phytoplankton grow abundantly in oceans around the world and are the foundation of the marine food chain. Marine phytoplankton are the producing (autotrophic) component in the ocean. There are fourteen classes of phytoplankton. Each class of phytoplankton contains unique attributes in size, cell structure, nutrients, and function.

3.1.2 Zooplankton:

Zooplankton occupies second position in the food web of the marine niche. They are the primary consumer's organisms and generally feed on phytoplankton or small, microscopic group of organisms for they are nutritional needs. They are incapable of making their own food from sun-light or inorganic compounds, and feed on organisms or the remains of other organisms to get the energy necessary for survival.





Prepared by: M/s UniStar Environment and Research Labs Pvt. Ltd.

SIGNIFICANCE OF PHYTO- AND ZOOPLANKTONS

Phytoplankton are vital to marine ecosystems. They are producers, or autotrophs, that form the foundation of most marine food webs. As photosynthetic organisms, they can convert solar energy into chemical energy and store it in form of sugars. They are responsible for half of the photosynthetic activity on the planet. The significance of zooplanktons is found in their role of transferring biological production from phytoplankton to large organisms in the marine food web and the seafloor. The microscopic protozoan, tunicates, copepods, and other crustaceans graze upon many phytoplankton species. These in turn become food for other animals further linking the food web. Therefore, variability in reproduction of copepods would affect the survival of young fish that feeds on them.

Table 3: Test methods for phytoplankton, Zooplankton, Chlorophyll a and Pheophytin, Macro benthos analysis

Sr.	Test performed	Method
no.		
1	Phytoplankton	APHA, Edition 23, Part 10000, 10200 F
2	Chlorophyll <i>a</i> and Pheophytin	APHA, Edition 23, Part 10000, 10200 H (with some modification)
3	Zooplankton	APHA, Edition 23, Part 10000, 10200 G
4	Macro benthos	APHA, Edition 23, Part 10000,10500 A-10500 D





Prepared by: M/s UniStar Environment and Research Labs Pvt. Ltd.

3.2 ZOOPLANKTON DIVERSITY

Zooplankton includes arrays of organisms, varying in size from the microscopic protozoans of a few microns to some jellyfish-like organisms with tentacles several meters long. By virtue of sheer abundance and intermediate role between phytoplankton and fish, zooplankton is considered as the chief index of the utilization of aquatic biotopes at the second trophic level.

Zooplankton standing stock in terms of population and biomass revealed substantial variation within all Subtidal (4 stations) and inter-tidal (4 stations) stations (Table 4 and Table 5) in the study area of Petronet LNG jetty, Dahej during June 2023. In the sub-tidal area, the maximum zooplankton population density (19209 nos./100 m³) and biomass (3.16 ml/ 100 m³) was recorded at Station 1 during high tide level and minimum zooplankton population density (9352 nos./100 m³) and biomass (1.03 ml/100 m³) were recorded at Station 3 during low tide level (Figure 1). In the inter-tidal area, the maximum zooplankton population density (12807 nos./100 m³) and biomass (1.51 ml/100 m³) were recorded at Station IT-4 and the minimum zooplankton population (9851 nos./100 m³) and biomass (1.10 ml/100 m³) were recorded at Station IT-2 (Figure 2). A total of 12 groups of zooplankton including Copepods, Copepod nauplii, crab larvae, Chaetognaths, Decapod larvae, fish and shellfish eggs, fish larvae, gastropod larvae, Polychaetae larvae, Siphonophora, Ostracods and Oikopleura were identified during this study (Table 4 and 5). Among these identified groups Copepods (72.89%) and Copepod nauplii (9.32%) were most dominant (Figure 3). Chaetognaths (3.61%) and Crab larvae (2.97%) were also the dominant groups in the zooplankton population (Figure 3). As well as fish and shell eggs, polychaetae larvae also were another observed group during the present study.





Prepared by: M/s UniStar Environment and Research Labs Pvt. Ltd.

Table 4: Population (nos./100 m³) and biomass (ml/100 m³) of various zooplankton groups in the subtidal area at the Petronet LNG, Dahej during June 2023.

Zooplankton Groups	High Tide level				Low Tide level			
	St-1	St-2	St-3	St-4	St-1	St-2	St-3	St-4
Copepods	13563	13281	12826	13943	8869	7363	6948	10991
Copepod nauplii	2667	2792	1837	2073	1322	936	722	653
Crab larvae	784	698	696	617	261	349	186	392
Chaetognaths	1063	736	55 3	514	452	386	392	467
Decapod (shrimps)	70	57	71	51	17	37	21	19
Fish and shell fish eggs	209	396	321	343	87	129	144	112
Fish larvae	0	19	36	0	17	18	0	0
Gastropod larvae	70	19	54	34	35	0	41	19
Polychaete larvae	174	264	214	240	70	73	474	56
Siphonophora	70	94	54	86	70	55	21	56
Ostracods	35	19	36	51	17	18	41	19
Oikopleura	17	0	18	51	17	0	0	0
Population (nos./100 m³)	19209	18839	17677	17782	11524	9865	9352	12137
Biomass (ml./100 m³)	3.16	2.24	1.67	2.68	1.74	1.03	1.03	1.63

Table 5: Population (nos./100 m³) and biomass (ml/100 m³) of various zooplankton groups in the intertidal area at the Petronet LNG, Dahej during June 2023.

Z l l Commun	Inter tidal stations						
Zooplankton Groups	IT-1	IT-2	IT-3	IT-4			
Copepods	10262	8793	9044	10433			
Copepod nauplii	886	865	720	657			
Crab larvae	318	335	233	277			
Chaetognaths	351	441	447	467			
Decapod (shrimps)	0	35	19	17			
Fish and shell fish eggs	117	194	136	156			
Fish larvae	17	0	0	17			
Gastropod larvae	17	0	19	17			
Polychaete larvae	150	194	97	52			
Siphonophora	50	35	58	52			
Ostracods	17	0	39	17			
Oikopleura	0	18	19	0			
Population (nos./100 m³)	10501	9851	10774	12807			
Biomass (ml./100 m³)	1.57	1.10	1.58	1.51			





Prepared by: M/s UniStar Environment and Research Labs Pvt. Ltd.

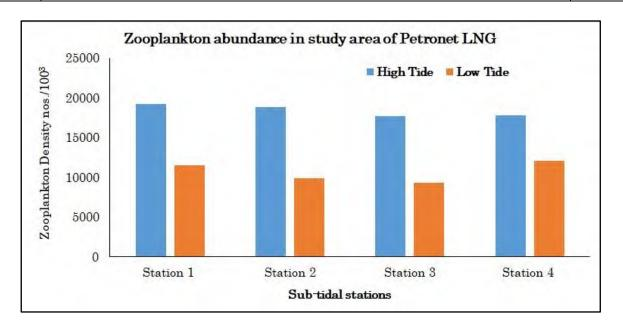


Figure 2: Zooplankton population (nos./100 m³) recorded in the sub-tidal waters along the Petronet LNG, Dahej during June 2023.

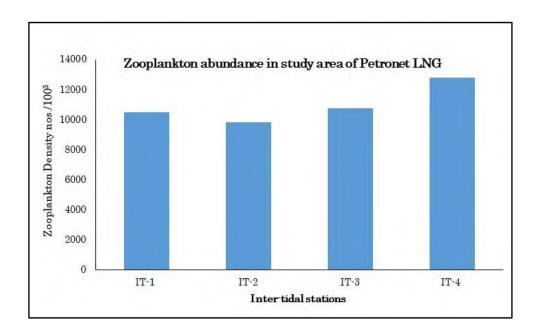


Figure 3: Zooplankton population (nos./100 m³) recorded in the inter-tidal waters along the Petronet LNG, Dahej during June 2023.





Prepared by: M/s UniStar Environment and Research Labs Pvt. Ltd.

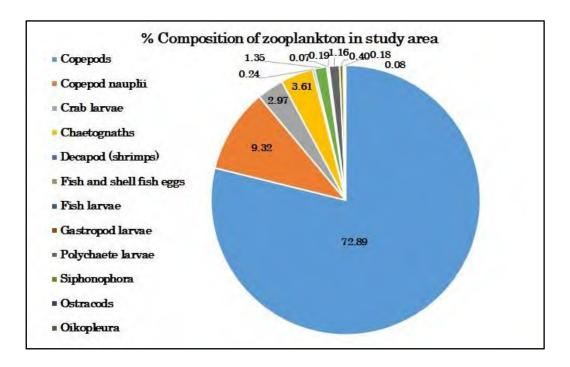


Figure 3: Dominant groups of Zooplankton reported from study area of Petronet LNG, Dahej during June 2023.





Copepod Nauplius

Figure 4: Microphotographs of zooplanktons reported in the coastal waters of Petronet LNG, Dahej during June 2023





Prepared by: M/s UniStar Environment and Research Labs Pvt. Ltd.

3.3 MACRO-BENTHIC FAUNA

The benthic zone is the lowest ecological zone of a water body which usually involves the sediments on the seafloor. The number of phyla and species of benthic animals exceeds those of pelagic species, at least partly because of the greater physical variety of benthic habitats. Benthic animals are separated into in faunal and epifaunal species, depending upon whether they live within sediments or on the surface of the seafloor, respectively. Size categories of the zoobenthos consist of the larger macrofauna (>1.0 mm), the small meiofauna which is characteristically found in sand and mud, and the microfauna which is made up mostly of protozoans.

Benthic organisms are morphologically different from those planktonic organisms. Many are adapted to live on the substrate (bottom). In benthic habitats, they can be considered dominant creatures. These organisms adapted to deep-water pressure so cannot survive in the upper parts of the water column. Since light does not penetrate very deep ocean water, the benthic organisms often depend on the organic matter falling from the upper water column as their main energy source. This dead and decaying matter sustains the benthic food chain. The most benthic organisms are scavengers or detritivores. These organisms under being relatively stationary, are constantly exposed to changes undergoing in overlying water, and hence, respond very well to aquatic pollution. The macro benthos population is very sensitive to environmental perturbation and is highly influenced by the physicochemical characteristics of water, the nature of the substratum, food, predation, and other factors. The density of benthic invertebrates also fluctuates widely with the changes in the season.

Significance of macrobenthic organisms

The biomass of microbenthic organisms in estuaries and coastal embayment is often high. Burrowing and tube-building by deposit-feeding benthic organisms (bioturbations) help to mix the sediment and enhance the decomposition of organic matter. Nitrification and denitrification are also enhanced because a range of oxygenated and anoxic micro-habitats are created. Macro fauna is also important constituents of fish diets and thus are an important link for transferring energy and nutrients between trophic levels, also driving pelagic fish and crustacean production. For these reasons, the benthic organisms are extremely important indicators of environmental change.





Prepared by: M/s UniStar Environment and Research Labs Pvt. Ltd.

3.4 BENTHIC DIVERSITY

3.4.1 Subtidal region:

During the present study, macrobenthos abundance and biomass were recorded at sub-tidal stations during high and low tide levels at Petronet LNG, Dahej (Table 6). The macrobenthos density ranged from 340 nos./m² to 460 nos./m² at sampling stations (Table 6; Figure 5) and comprising of 4 different groups (mollusks, Sipuncula, annelids and foraminifera). The biomass of the macrobenthic community in the study region ranged from 1.37 g/m² to 1.82 g/m². The maximum abundance of benthic microorganisms was reported at Station 3 (460 nos./m²) during high tide levels and mainly contributed by the dominance of polychaete worms. The highest biomass of macrobenthic species was observed at Station 3 (1.82 g/ m²) during high tide levels with the dominance of Polychaetas. The least density (340 no/m²) and biomass (1.4 g/m²) was observed at Station 4 during high tide tide level. In species composition, Annelida is the first largest group observed at all the stations during the present study where Polychaete species (Phylum Annelida) belonging to the family Paraonidae, Pilargidae, Capitillidae, Cossuridae, Spionidae, Nereidae, Eunicidae, were abundant. Secondly, bivalves & gastropods, foraminifera and sipunculids were present at all the sampled stations.

Table 6: Faunal composition, density (nos./m²) and biomass (g/m²) of the macrobenthos community in the sub-tidal region at Petronet LNG, Dahej during June 2023.

Benthos Faunal Groups	High tide Level				Low tide Level			
	St-1	St- 2	St- 3	St- 4	St- 1	St- 2	St- 3	St- 4
Phylum Mollusca								
Bivalves and gastropods	20	20	10	20	20	20	30	20
Phylum Sipuncula								
Sipunculids	10	10	10	10	20	20	20	10
Nemertine	40	30	20	10	0	20	10	10
Phylum Annelida								
Polychaetes	210	150	230	140	140	140	180	150
Phylum Retaria								
Foraminifera	160	150	190	160	180	200	160	150
Density (nos./ m²)	440	360	460	340	360	400	400	344
Biomass (gm/m²)	1.75	1.55	1.82	1.4	1.47	1.7	1.68	1.37





Prepared by: M/s UniStar Environment and Research Labs Pvt. Ltd.

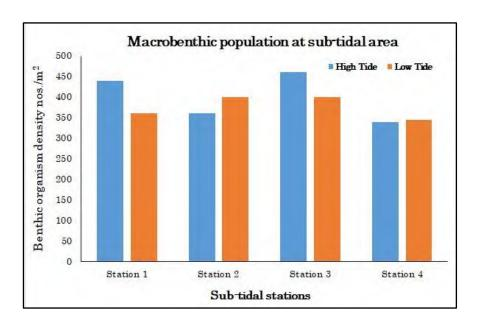


Figure 5: Subtidal macrobenthos abundance (nos./m²) during high tide and low tide at different sampling stations at Petronet LNG, Dahej during June 2023.

3.4.2 Intertidal region:

The muddy and sandy substratum with moderate organic matter supports the occurrence of the microbenthic community in the intertidal region. The macrobenthos biomass was measured in between 1.48 g/m² to 2.15 g/m² in the intertidal region at the Petronet LNG, Dahej (Table 7). The lowest density and biomass of macrobenthic organisms were reported at station IT-1 (384 nos./m² and 1.48 g/m², respectively), whereas the highest density was reported at Station IT-3 (494 nos./m² and 2.15 g/m², respectively) (Table 7 and Figure 6). In the inter-tidal area, Foraminifera (47%) and Polychaete (43%) species were contributed to the total macrobenthic abundance at these stations followed by bivalves and gastropods (4.81%). Some photographs of benthic fauna are shown in Figure 8.





Table 7: Faunal composition, density (nos./m²) and biomass (g/m²) of the macrobenthos community in the inter-tidal region at Petronet LNG, Dahej during June 2023.

D		Inter-tidal	stations	
Benthos Faunal Groups	IT-1	IT- 2	IT- 3	IT- 4
Phylum Mollusca				
Bivalves and gastropods	20	20	20	10
Phylum Sipuncula				
Sipunculids	0	10	10	10
Nemertine	20	10	10	10
Phylum Annelida				
Polychaetes	160	160	220	180
Phylum Arthropoda				
Decapod larvae (crab)	4	4	4	0
Phylum Retaria				
Foraminifera	180	190	230	180
Density (nos./ m²)	384	394	494	390
Biomass (gm/m²)	1.48	1.7	2.15	1.65

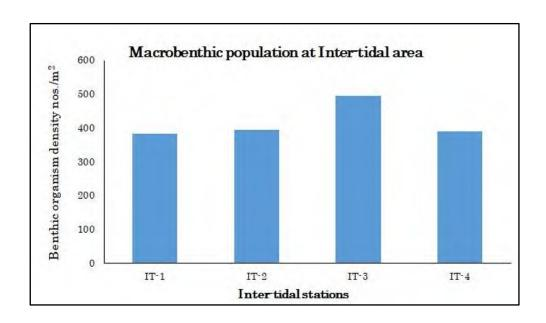


Figure 6: Inter-tidal macro benthos abundance (nos./m²) at different sampling stations at Petronet LNG, Dahej during June 2023.





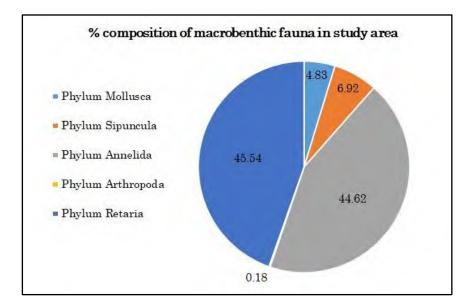


Figure 7: Percent composition of Subtidal benthic taxa from the marine waters of Petronet LNG, Dahej during June 2023




Figure 8: Microphotographs of microbenthic organisms observed in the sediment samples collected in the vicinity of Petronet LNG, Dahej during June 2023





Prepared by: M/s UniStar Environment and Research Labs Pvt. Ltd.

3.5 AVIFAUNAL DIVERSITY

Due to their importance in the ecosystem for various roles such as scavengers, pollinators for crops, seeds dispersal agents and also predators of insect pests, the avifaunal diversity study of a given region is a major indicator to evaluate habitats both qualitatively and quantitatively. Due to anthropogenic activities along with climate changes, the global diversity of birds is rapidly decreasing. IUCN Red List of endangered birds has already recognized 1226 bird species as threatened globally and whereas, 88 bird species are found in India.

Coastal and estuarine waters are always been important habitats for many bird species, including many migratory birds. Mudflats and sandy beaches are important feeding grounds for coastal birds and nearby mangrove forests and land trees provide shelter and breeding habitats. During the present study, an overview of the avifaunal diversity present in the study area has been taken. Due to the restricted approach to mudflats and shores directly for security reasons, only available bird species are listed in Table 8.

Table 8: List of bird species observed in the study area.

Sr. No.	Scientific name	Common name	IUCN category
1.	Actitis hypoleucos	Common sandpiper	Least concern (LC)
2.	Ardeola grayii	Indian pond Heron	Least concern (LC)
3.	Bubulcus ibis	Cattle egret	Least concern (LC)
4.	Casmerodius albus	Great egret	Least concern (LC)
5.	Columba livia	Rock dove	Least concern (LC)
6.	Charadrius leschenaultii	Sand plover	Least concern (LC)
7.	Egretta gularis	Western reef egret	Least concern (LC)
8.	Milvus migrans	Black kite	Least concern (LC)
9.	Vanellus indicus	Red-wattled Lapwing	Least concern (LC)

Most of the bird species were observed foraging in the inter-tidal mud flats during low tide. Rock doves were observed to make nests in jetties and building structures. All the avifaunal species found in the study area are common in appearance and in the least concern (LC) category of the IUCN red list of threatened species. All species are observed to be resident species in Indian region.





Prepared by: M/s UniStar Environment and Research Labs Pvt. Ltd.

3.6 MANGROVES

Mangroves are a very specialised group of plants found only in the transitional zone between land and the sea. The mangrove species are adapted to the salty water, less oxygen in sediments as well as daily tidal variation. The mangrove species developed a special kind of roots called 'Pneumatophores' which enables them for intake of air for plants in the water filled muddy soil. These breathing roots help mangrove trees to absorb oxygen from air and therefore thrive them into oxygen less muddy soil.

Mangrove plants generate a variety of natural resources and ecosystem services that are vital to subsistence economies and sustain local and national economies. During many natural calamities like cyclones, storm surges, heavy flooding and tsunamis they act as barriers and protect the land from erosion and reduce the effect on living resources. The value of mangroves as a carbon sink and the efficiency with which they can remove carbon from the atmosphere put them center stage in the context of increasing global concerns about climate change and sea level rise. They also maintain the stability of the shoreline and prevent the release of toxic wastes into the coastal waters. The mangrove ecosystem is also a rich of nutrients in the coastal waters. The falling leaves from the mangrove area become the primary source of a food chain, which goes on to feed microorganisms, larvae and the adults of many invertebrates and fishes. These roots also harbor the number of fish species which use this area as their breeding grounds. It is estimated that over 70% of commercially important fishes depend on mangroves for their nutrient cycle and nursery breeding. This fish reach habitat attracts the number of birds and animals in the area thus making the mangroves a biodiversity reach habitat.

During the present study, scattered patches of mangroves mainly *Avicennia* species were found towards the northwest side of Petronet LNG jetties. All observed patches are shrub type and may be because of the high tidal amplitude in the Gulf of Khambhat.





Prepared by: M/s UniStar Environment and Research Labs Pvt. Ltd.

3.7 PHYTOPLANKTON DIVERSITY:

The phytoplankton are vast array of minute and microscopic plants passively drifting in natural waters and mostly confined to the illuminated zone. In an ecosystem these organisms constitute primary producers forming the first link in the food chain. The phytoplankton have long been used as indicators of water quality. Some species flourish in highly eutrophic waters, while others are very sensitive to organic and/or chemical wastes. Because of their short life cycles, plankton responds quickly to environmental changes. Hence, their standing crop in terms of biomass, cell counts and species composition are more likely to indicate the quality of the water mass in which they are found. Phytoplankton composition also varies considerably. Thus, a very few species may be overwhelmingly common during blooms, while a large number of species may occur without clear dominance under normal conditions.

Phytoplankton sampling was carried out at 4 stations from three levels i.e., Surface, Middle and Bottom at HTL (High Tide Level), LTL (Low Tide Level) and IT (Intertidal zone). During the sampling period (June 2023) the phytoplankton population in the coastal waters of Petronet LNG, Dahej was diverse and represented with a total of 33 phytoplankton genera (Table 9) belonging to diatoms (29 genera) and dinoflagellates (4 genera). Diatoms Species belonged to Amphora sp., Amphorprora sp., Asterionella sp., Bacillaria sp., Chaetoceros sp. Corethron sp., Coscinodiscus sp., Cyclotella sp., Cylindrotheca sp., Cymbella sp., Diploneis sp., Ditylum sp., Guinardia sp., Gyrosigma sp., Lauderia sp., Leptocylindrus sp., Licmophora sp., Lithodesmium sp., Navicula sp., Nitzschia sp., Odontella sp., Paralia sp., Pinnularia sp., Pleurosigma sp., Pseudo-nitzschia sp., Rhizosolenia sp., Synedra sp., Thalassiosira sp. and Thalassionema sp.

The phytoplankton abundance in the study region was ranged from 78 to 198 cells×10²/L (Table 9, Figure 9) at HTL. The highest phytoplankton abundance was observed at Station 4 in the surface (198 nos.×10²/L) and lowest at Station 1 in bottom water (78 nos.×10²/L). The phytoplankton abundance was ranged from 72 to 173 nos.×10²/L (Table 9, Figure 9) at LTL. The highest phytoplankton abundance at LTL was (173 nos.×10²/L) was observed at Station 4 in surface water and lowest was at station 3 bottom water (72 nos.×10²/L). The phytoplankton abundance was ranged from 98 to 116 nos.×10²/L (Table 9, Figure 9) at Intertidal zone. The highest phytoplankton abundance at IT was (116 nos.×10²/L) was observed at Station 1 and lowest was at station 2 (98 nos.×10²/L). The study shows that the marine water around was enriched with the diverse phytoplankton population.





Prepared by: M/s UniStar Environment and Research Labs Pvt. Ltd.

Table 9: Phytoplankton abundance (cells×10²/L) at different sampling stations during High Tide Level (HTL) in the coastal waters of Petronet LNG, Dahej during June 2023.

Note: S=surface; M= Middle; B=bottom; HTL= High Tide Level; St=station

				S	ampli	ng St	ations	(HTL))			
Phytoplankton Genera		St-1			St-2			St-3			St-4	
	S	M	В	В	M	В	S	M	В	S	M	В
Diatoms												
Amphora sp.	1	0	0	4	2	1	4	0	0	4	2	1
Amphorprora sp.	0	0	0	2	1	2	1	1	0	1	0	1
Asterionella sp.	22	18	15	16	14	12	21	19	15	26	18	14
Bacillaria sp.	2	1	1	3	3	2	2	0	4	9	4	4
Chaetoceros sp.	1	1	1	1	1	0	2	1	1	5	2	1
Corethron sp.	1	0	0	0	2	0	2	1	0	2	1	0
Coscinodiscus sp.	22	18	12	21	18	10	25	15	10	22	16	12
Cyclotella sp.	0	0	0	1	0	4	2	2	1	5	4	2
Cylindrotheca sp.	1	0	0	1	3	1	0	4	0	2	0	2
Cymbella sp.	0	0	0	1	1	0	0	0	1	2	1	1
Diploneis sp.	0	1	1	1	1	1	1	0	0	4	2	0
Ditylum sp.	5	2	2	1	0	1	5	3	1	1	1	0
Guinardia sp.	4	2	2	8	6	3	7	8	6	6	4	4
Gyrosigma sp.	5	3	0	0	2	0	0	0	0	0	0	0
Lauderia sp.	0	2	1	0	0	1	0	0	0	2	1	1
Leptocylindrus sp.	3	0	1	2	1	2	1	1	0	4	0	3
Licmophora sp.	1	0	0	0	0	1	0	2	3	1	3	0
Lithodesmium sp.	5	0	0	1	2	1	2	1	4	3	2	0
Navicula spp.	15	11	10	16	14	12	16	11	6	14	11	6
Nitzschia spp.	9	6	4	8	4	1	8	7	5	10	8	5
Odontella sp.	6	5	2	1	1	4	7	5	3	9	8	7
Paralia sp.	4	1	0	5	8	6	10	5	3	11	8	4
<i>Pinnularia</i> sp.	5	0	2	1	0	0	5	0	2	6	4	1
Pleurosigma spp	8	6	4	5	2	2	11	8	5	12	6	2
Pseudo-nitzschia sp.	4	1	2	2	0	1	3	4	2	0	0	0
Rhizosolenia sp.	5	2	2	6	3	3	8	5	2	10	6	3
Synedra sp.	2	1	0	0	0	1	2	0	2	3	1	0
Thalassionema sp.	10	9	7	8	8	7	5	3	1	11	4	2
Thalassiosira sp.	8	4	3	7	2	0	6	6	5	8	0	1
Dinoflagellates												
Alexandrium sp.	1	0	1	1	0	1	1	0	2	1	0	1
Gymnodinium sp.	1	2	2	1	1	2	0	2	4	1	0	1
Prorocentrum sp.	2	0	2	0	4	1	1	0	1	2	1	1
Protoperidinium sp.	1	2	1	1	1	1	1	0	1	1	1	0
Total Phytoplankton (nos. x 10²/L)	154	98	78	125	105	84	159	114	90	198	119	80





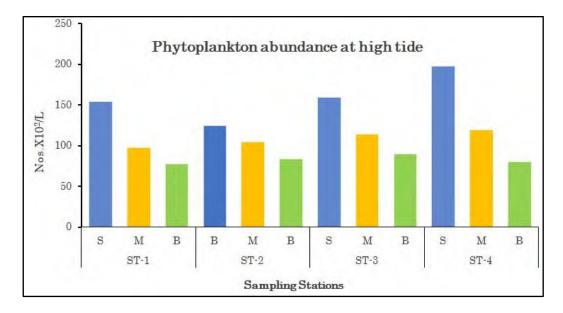


Figure 9: High Tidal Level (HTL) phytoplankton abundance (no. $x10^2$ /L) at different sampling stations at Petronet LNG, Dahej during June 2023





Prepared by: M/s UniStar Environment and Research Labs Pvt. Ltd.

Table 10: Phytoplankton abundance (cells×10²/L) at different sampling stations during Low Tide Level (LTL) in the coastal waters of Petronet LNG, Dahej during June 2023.

Note: S=surface; M= Middle; B=bottom; LTL= Low Tide Level; St=station

				Sa	mplin	g Sta	ations	(LTL))			
Phytoplankton Genera		St-1			St-2			St-3			St-4	
	S	M	В	В	M	В	S	M	В	S	M	В
Diatoms												
Amphora sp.	1	0	0	3	2	1	1	0	1	8	7	0
Amphorprora sp.	0	1	0	0	1	2	4	1	1	1	0	0
Asterionella sp.	19	17	15	12	12	11	11	8	7	21	19	11
Bacillaria sp.	1	0	0	4	3	1	2	0	4	9	4	4
Chaetoceros sp.	1	1	3	6	4	2	2	2	1	7	6	4
Corethron sp.	1	0	0	1	2	1	0	0	0	1	0	1
Coscinodiscus sp.	20	18	17	14	13	7	11	8	7	25	19	13
Cyclotella sp.	1	2	3	2	2	2	0	0	1	5	0	1
Cylindrotheca sp.	1	1	1	0	3	1	0	4	0	2	0	2
<i>Cymbella</i> sp.	1	0	0	2	1	1	0	0	0	0	0	0
Diploneis sp.	1	0	0	0	1	0	0	0	0	4	0	1
Ditylum sp.	5	2	2	1	1	1	11	6	1	1	1	1
Guinardia sp.	3	2	1	7	5	4	8	7	6	0	0	0
Gyrosigma sp.	1	1	1	0	2	0	0	0	0	0	0	0
Lauderia sp.	0	1	0	0	0	0	0	0	0	2	0	0
Leptocylindrus sp.	2	0	1	5	4	3	0	1	0	5	0	0
Licmophora sp.	0	1	1	0	0	1	0	2	3	1	3	0
Lithodesmium sp.	3	0	0	1	1	1	3	3	2	1	4	1
Navicula spp.	16	12	10	14	9	7	8	5	2	13	11	9
Nitzschia spp.	10	8	7	12	10	8	6	4	2	15	13	8
Odontella sp.	5	4	2	4	2	1	15	8	4	15	14	7
Paralia sp.	3	0	0	6	3	2	11	6	2	2	2	2
<i>Pinnularia</i> sp.	4	0	1	2	0	0	7	5	4	3	2	2
Pleurosigma spp	6	3	2	2	2	2	9	9	7	7	4	2
Pseudo-nitzschia sp.	1	0	1	1	0	1	3	4	1	0	0	0
Rhizosolenia sp.	2	1	2	8	5	4	1	8	3	11	7	6
<i>Synedra</i> sp.	1	1	0	0	0	1	2	0	1	3	2	1
Thalassionema sp.	8	5	4	1	6	5	5	5	5	7	5	4
Thalassiosira sp.	7	6	5	10	7	4	3	0	2	1	0	0
Dinoflagellates												
Alexandrium sp.	2	1	1	0	0	0	1	0	1	0	0	1
Gymnodinium sp.	1	2	0	1	3	4	1	4	2	1	4	2
Prorocentrum sp.	2	0	0	0	1	2	1	0	1	1	0	0
Protoperidinium sp.	2	1	1	0	1	1	0	0	1	1	1	0
Total Phytoplankton (nos. x 10 ² /L)	131	91	81	119	106	81	126	100	72	173	128	83





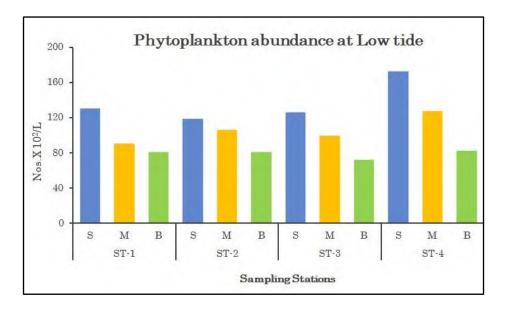


Figure 10: Low Tidal Level (LTL) phytoplankton abundance (no. $x10^2$ /L) at different sampling stations at Petronet LNG, Dahej during June 2023





Table 11: Phytoplankton abundance (cells×10²/L) at different sampling stations during Intertidal zone of Petronet LNG, Dahej during June 2023.

Dhystoplaniston Comons		Sampling s	tations	
Phytoplankton Genera	IT1	IT2	IT3	IT4
Diatoms				
Amphora sp.	1	0	1	3
Amphorprora sp.	1	0	0	0
Asterionella sp.	12	15	19	13
Bacillaria sp.	2	1	0	4
Chaetoceros sp.	2	1	1	1
Corethron sp.	0	0	0	0
Coscinodiscus sp.	14	24	22	17
Cyclotella sp.	1	2	2	0
Cylindrotheca sp.	1	0	0	0
Cymbella sp.	1	1	1	1
Diploneis sp.	0	1	0	0
Ditylum sp.	4	5	1	1
Guinardia sp.	5	5	9	20
Gyrosigma sp.	2	1	3	0
Lauderia sp.	0	2	1	0
Leptocylindrus sp.	4	0	0	3
Licmophora sp.	0	3	2	0
Lithodesmium sp.	0	0	2	1
Navicula spp.	11	1	0	1
Nitzschia spp.	4	7	6	8
Odontella sp.	8	8	1	1
Paralia sp.	1	0	4	10
Pinnularia sp.	8	0	0	2
Pleurosigma spp	2	8	0	2
Pseudo-nitzschia sp.	5	0	1	1
Rhizosolenia sp.	1	1	11	9
Synedra sp.	1	0	0	0
Thalassionema sp.	18	8	2	1
Thalassiosira sp.	1	1	15	10
Dinoflagellates				
Alexandrium sp.	1	1	1	0
Gymnodinium sp.	1	0	1	1
Prorocentrum sp.	0	1	0	0
Protoperidinium sp.	4	1	1	1
Total Phytoplankton (nos. x 10 ² /L)	116	98	107	111





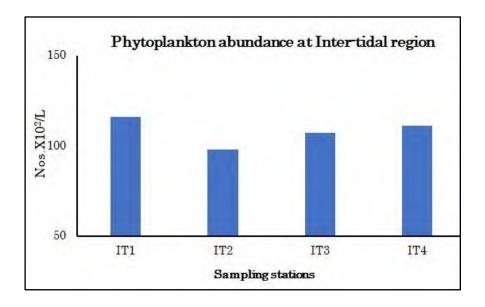
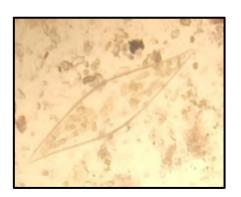
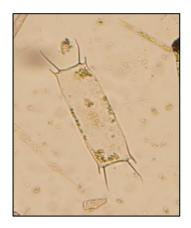


Figure 11: Inter-tidal phytoplankton abundance (no. $x10^2$ / L) at different sampling stations at Petronet LNG, Dahej during June 2023.



Navicula sp.



Odentella sp.

Fig. 12- Microphotographs of phytoplankton reported in the coastal waters of Petronet LNG, Dahej during June 2023.





Prepared by: M/s UniStar Environment and Research Labs Pvt. Ltd.

3.8 PHYTOPLANKTON PIGMENTS (CHLOROPHYLL a AND PHEOPHYTIN):

Marine phytoplankton contains essential as well as accessory pigments like that of terrestrial plants. Phytoplankton pigments capture sunlight. The resulting photosynthesis and its products, especially the oxygen and organic compounds, all rely on the light energy captured by the different phytoplankton pigments. Chlorophyll *a* is the major pigment for light harvesting, and plays a significant role in photosynthesis and photoprotection, by extending the light collection window and protecting the cell from the damage of high irradiance levels or high ultraviolet light exposure.

Algal chlorophyll forms a series of degradation products upon degradation. In addition to Chlorophyll the naturally occurring pigments in algal cells. The nature of these degradation products depends on which part of the chlorophyll molecule is affected. As chlorophyll degrades, the initial step is either the loss of the magnesium from the center of the molecule or the loss of the phytol tail. This results in the formation of the molecule, phaeophytin. Depending on the parent molecule several distinct molecules like phaeophytins, chlorophyllides, and pheophorbides can be produced. Thus, in addition to Chlorophyll a filtered seawater contains color degradation products of phytoplankton pigments.





Prepared by: M/s UniStar Environment and Research Labs Pvt. Ltd.

3.9 CHLOROPHYLL a AND PHAEOPHYTIN CONCENTRATIONS

The phytoplankton biomass distribution expressed in terms of Chlorophyll *a* (Chl-*a*) and Pheophytin at selected stations in the coastal region of Petronet LNG, Dahej during June 2023. The samples for chlorophyll *a* and pheophytin is analysed for High Tide Level (HTL), Low tide level (LTL) and Intertidal zone (IT). For HTL and LTL samples collected from surface, middle and bottom and for IT samples collected only form surface water. The Chl-*a* concentrations in the HTL surface water were ranged from 1.16 mg/m³ to 1.57 mg/m³. The Pheophytin content was ranged from 0.44 mg/m³ to 0.54 mg/m³. The Chl-*a* concentrations in the HTL middle water were ranged from 1.05 mg/m³ to 1.20 mg/m³. The Pheophytin content was ranged from 0.30 mg/m³ to 0.38 mg/m³. The Chl-*a* concentrations in the HTL bottom water were ranged from 1.00 mg/m³ to 1.10 mg/m³. The Pheophytin content was ranged from 0.21 mg/m³ to 0.32 mg/m³. The Chl-*a* concentrations in the IT water were ranged from 0.87 mg/m³ to 1.11 mg/m³. The Pheophytin content was ranged from 0.29 mg/m³ to 0.42 mg/m³.

The Chl-a concentrations in the LTL surface water were ranged from 1.20 mg/m³ to 1.35 mg/m³. The Pheophytin content was ranged from 0.31 mg/m³ to 0.42 mg/m³. The Chl-a concentrations in the LTL middle water were ranged from 1.00 mg/m³ to 1.26 mg/m³. The Pheophytin content was ranged from 0.24 mg/m³ to 0.32 mg/m³. The Chl-a concentrations in the LTL bottom water were ranged from 1.01 mg/m³ to 1.11 mg/m³. The Pheophytin content was ranged from 0.21 mg/m³to 0.30 mg/m³.

Table 12: Chlorophyll a, Pheophytin concentrations in the surface marine water of Petronet LNG, Dahej at High Tide level (HTL) and Inert-tidal zone (IT) during June 2023.

Sr.			High Tide Level (HTL)									
No	Parameters	Unit	Surface Water									
•			St.1	St.2	St.3	St.4	IT1	IT2	IT3	IT4		
1.	Chlorophyll a	mg/m³	1.43	1.57	1.16	1.32	1.11	1.03	0.87	0.94		
2	Pheophytin	mg/m³	0.49	0.54	0.44	0.47	0.41	0.42	0.32	0.29		

Table 13: Chlorophyll a, Pheophytin concentrations in the middle marine water of Petronet LNG, Dahej at High Tide level (HTL) during June 2023.

~				High Tide Level (HTL)									
Sr. No.	Parameters	$\mathbf{U}\mathbf{n}\mathbf{i}\mathbf{t}$	Middle Water										
110.			St.1	St.2	St.3	St.4	IT1	IT2	IT3	IT4			
1.	Chlorophyll <i>a</i>	mg/m³	1.10	1.20	1.05	1.11	-	-	-	-			
2	Pheophytin	mg/m³	0.32	0.38	0.30	0.35	-	-	-	-			





Prepared by: M/s UniStar Environment and Research Labs Pvt. Ltd.

Table 14: Chlorophyll a, Pheophytin concentrations in the bottom marine water of Petronet LNG, Dahej at High Tide level (HTL) during June 2023.

~				High Tide Level (HTL)									
Sr No		Unit	Bottom Water										
110.			St.1	St.2	St.3	St.4	IT1	IT2	IT3	IT4			
1.	Chlorophyll a	mg/m³	1.00	1.10	1.00	1.08	-	-	-	-			
2	Phaeophytin	mg/m³	0.21	0.32	0.31	0.30	-	-	-	-			

Table 15: Chlorophyll a, Pheophytin concentrations in the surface marine water of Petronet LNG, Dahej at Low Tide level (LTL) and Inert-tidal zone (IT) during June 2023.

~				Low Tide Level (LTL)								
Sr.	Sr. No. Parameters	Unit		Surface Water								
110.			St.1	St.2	St.3	St.4						
1.	Chlorophyll a	mg/m³	1.20	1.35	1.21	1.34						
2	Pheophytin	mg/m³	0.31	0.42	0.38	0.40						

Table 16: Chlorophyll a, Pheophytin concentrations in the middle marine water of Petronet LNG, Dahej at Low Tide level (LTL) during June 2023.

			Low Tide Level (LTL)							
Sr.	Sr. Parameters	Unit	Middle Water							
110.			St.1	St.2	St.3	St.4				
1.	Chlorophyll a	mg/m³	1.06	1.26	1.00	1.00				
2	Pheophytin	mg/m³	0.24	0.32	0.26	0.27				

Table 17: Chlorophyll a, Pheophytin concentrations in the bottom marine water of Petronet LNG, Dahej at Low Tide level (LTL) during June 2023.

~			Low Tide Level (LTL)								
Sr. No.	Parameters	Unit		Bottom Water							
140.			St.1	St.2	St.3	St.4					
1.	Chlorophyll a	mg/m³	1.01	1.11	1.02	1.07					
2	Pheophytin	mg/m³	0.21	0.30	0.25	0.30					

3.9 SEA GRASS AND MACRO ALAGE (SEA WEEDS)

During the present study, no occurrence of sea grasses and sea weeds in the inter-tidal area was observed.





Prepared by: M/s UniStar Environment and Research Labs Pvt. Ltd.

4.0 CONCLUSION

4.1 Chemical Analysis of Water Sample

- pH at all Subtidal region Sampling Station was observe between rang in 7.78 to 8.04
- Temperature at all Subtidal region Sampling Station was observed around 28.8°C
- Turbidity at all Subtidal region Sampling Station was observed between 10 to 50 NTU
- Total Suspended Solids at all Subtidal region Sampling Station was observed between 521 to 902 mg/L
- Biochemical Oxygen Demand (BOD) Solids at all Subtidal region Sampling Station was observed between 2.2 to 4.8 mg/L
- Oil & Grease at all Subtidal region Sampling Station was observed under below detection limit.
- Ammonical Nitrogen at all Subtidal region Sampling Station was observed between 0.8 to 1.7 mg/L
- Salinity at all Subtidal region Sampling Station was observed between 29.4 to 31.5 ppt
- Dissolved Oxygen at all Subtidal region Sampling Station was observed between 5.4 to 6.0 mg/L
- Total Alkalinity as CaCO₃ at all Subtidal region Sampling Station was observed between 126.3 to 141.4 mg/L
- Phosphate at all Subtidal region Sampling Station was observed between 0.20 to 0.50 mg/L
- Nitrate at all Subtidal region Sampling Station was observed between 0.6 to 1.2 mg/L
- Calcium Carbonate at all Subtidal region Sampling Station was observed between 918 to 999.6 mg/L
- Petroleum Hydrocarbon (PHc) at all Subtidal region Sampling Station was Not detected.
- In microbiological parameter Total Coliform at all Subtidal region Sampling Station was observed between Absent to 56 CFU/100ml

4.2 Biological parameters of water samples

- The Chl-*a* and Pheophytin concentrations were more in the surface water as compared to the bottom water. The variations observed between the surface and bottom waters could be due to several natural biological variability.
- During the sampling period (June 2023) the phytoplankton population in the coastal waters of Petronet LNG, Dahej was diverse and represented with a total of 33 phytoplankton genera (Table 9) belonging to diatoms (29 genera) and dinoflagellates (4 genera).
- In the sub-tidal area, more density and species were reported in the surface water than middle and bottom waters. This difference could be attributed to the depth of water as surface water are more productive due to more penetration of light which deceases as increase in depth of water.
- The occurrence of copepods and their nauplii together with decapods and fish larvae/eggs in zooplankton samples highlights the fair production potential of live food resources (organisms) to support the fish and crustacean population in the study region.





- Difference in zooplankton abundance during high tide level and low tide level in the sub-tidal area was observed during the present study. Increased levels of suspended solids and the apparent increase in turbidity of water as well as high current during low tide will be considered as a possible reason for low zooplankton abundance during low tide levels.
- Compared to sub-tidal stations, in inter-tidal region zooplankton abundance was observed to be less
 and higher turbidity and current caused by the lower depth of water in inter-tidal areas also possible
 reasons for the same.
- During present study, two groups of organisms i.e. Foraminifera contributed to the 45% and Polychaete worms contributed to the 43% of total benthic organisms. Overall, the presence of Polychaete and Sipuncula worms suggests the availability of food organisms for benthic predators in the area. Due to presence of sand in the study area, foraminiferans are more abundant.
- Mangrove species *Avicennia* sp. is very sparse.
- Avifauna present in the study area is most common type.
- Overall, considering biological parameters of the study area, the study area is showed healthy environment contributing good production of phytoplankton, zooplankton and benthic organisms.





Prepared by: M/s UniStar Environment and Research Labs Pvt. Ltd.

• Different Types of Sampling Photographs



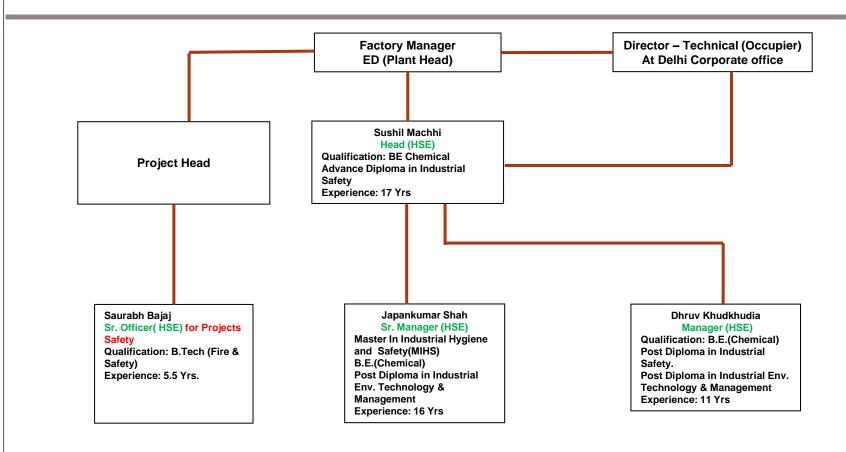








Annexure-XII EMC Organogram – PLL, Dahej





PETRONET LNG LTD.



PLOT NO. 7/A, GIDC INDUSTRIAL ESTATE, DAHEJ, TALUKA: VAGRA, DISTRICT: BHARUCH - 392 130, GUJARAT, INDIA.

Bureau Veritas Certification Holding SAS – UK Branch certifies that the Management System of the above organization has been audited and found to be in accordance with the requirements of the Management System Standards detailed below.

Standards

ISO 9001:2015, ISO 14001:2015 & ISO 45001:2018

Scope of certification

PORT OPERATION, RECEIPT, STORAGE, RE-GASIFICATION OF LNG. **DISPATCH OF RLNG & LNG**

Original cycle start date for ISO 9001 & ISO 14001: 21 January 2005

Original cycle start date for ISO 45001:

11 March 2021

Recertification cycle start date:

31 July 2022

Subject to the continued satisfactory operation of the organization's Management System, this certificate expires on: 30 July 2025

Certificate No. IND.22.6844/IM/U

Version: 1

Revision date: 31 July 2022

Signed on behalf of BVCH SAS UK Branch Jagdheesh N. MANIAN

Director - CERTIFICATION, South Asia Commodities, Industry & Facilities Division

> Certification body address:

> > Local office:

5th Floor, 66 Prescot Street, London, E1 8HG, United Kingdom.

Bureau Veritas (India) Private Limited (Certification Business) 72 Business Park, Marol Industrial Area, MIDC Cross Road "C" Andheri (East), Mumbai - 400 093, India.

Further clarifications regarding the scope of this certificate and the applicability of the management system requirements may be obtained by consulting the organization. To check this certificate validity please call + 91 22 6274 2000.

